

Commercial Viability of Manston Airport

AviaSolutions FINAL Report for Thanet District Council

September 2016





Disclaimer of Liability

This publication provides general information and should not be used or taken as business, financial, tax, accounting, legal or other advice, or relied upon in substitution for the exercise of your independent judgment. For your specific situation or where otherwise required, expert advice should be sought. Although Avia Solutions Limited or any of its affiliates (together, "Avia") believes that the information contained in this publication has been obtained from and is based upon sources Avia believes to be reliable, Avia does not guarantee its accuracy and it may be incomplete or condensed. Avia makes no representation or warranties of any kind whatsoever in respect of such information. Avia accepts no liability of any kind for loss arising from the use of the material presented in this publication.

Copyright

Copyright © 2016 the General Electric Company. All rights reserved.

"GE," "General Electric Company," "General Electric," GECAS", "GE Capital Aviation Services Limited", "AviaSolutions," the GE Logo, and various other marks and logos used in this publication are registered trademarks, trade vice marks of the General Electric Company. No part of this publication or any trademark or trade name may be used without the written permission of the General Electric Company.



Table of Contents

	Glossary of Terms	6
1.	Introduction	8
	 1.1. Context 1.2. Scope and Limitations 1.3. Our Approach 1.4. Report Structure 1.5. AviaSolutions' Qualifications 	8 8 9 9 9
2.	Executive Summary	10
	 2.1. Summary 2.2. Background 2.3. Historic Performance of Manston Airport 2.4. Manston as an Overflow Airport for London 2.5. Conclusions 	10 10 10 10 11
3.	Manston Airport: History and Development Proposals	12
	 3.1. Introduction 3.2. Manston Airport History 3.3. Commercial Activity at Manston Airport 3.4. Stone Hill Park Development Proposal 3.5. RiverOak Investment Corporation Development Proposal 	12 12 12 13 13
4.	Potential Development Scenarios	15
	 4.1. Introduction 4.2. Cargo Activity 4.3. Regional Passenger Airport 4.4. Runway Development in the South East 4.5. Dynamics of Traffic in the London Airport System 4.6. Model Scenarios 4.7. Development Options Outside of Scenarios 	15 15 15 16 16 17 18
5.	Passenger Analysis	19
	 5.1. Introduction 5.2. Historic Passenger Traffic at Manston Airport 5.3. Local Demand 5.4. Airline Interviews 5.5. Potential Overflow from London Area System - Model 	19 19 20 22 23
6.	Cargo Analysis	26
	 6.1. Introduction 6.2. Overall Cargo Market 6.3. Freight Industry Interviews 6.4. Potential Future Freight Operations - Model 	26 26 29 30
7.	Financial Analysis	33
	 7.1. Introduction 7.2. Model Description and Input Assumptions 7.2.1. Financial Model 7.2.2. Brief Overview of Model 7.2.3. Approach to Assumptions 7.2.4. General Assumptions 7.3. Outputs for LHR Third Runway Scenario 	33 33 33 33 33 33 33 33 39



	7.4. 7.5.	Compariso	Volume Profile Revenue Profile Cost Profile EBITDA Profile Net Income Profile Cash Flow Debt and Shareholder Capital Shareholder Equity Conclusion Non-Technical Summary of Other Scenarios n of Scenarios	39 39 40 41 42 42 43 44 44 44 45 45
8.		lusions		46
	8.1.	Introductio	n	46
	8.2. 8.3.	Summary	er Interviews	46 46
	o.s. 8.4.	Simulations		40
0				48
9.			keholder Interviews	
			ndition Report Manston Airport	56
11.	Appe	ndix C		70
	11.1.	•	r No Runway Development Scenario	70
		11.1.1.	Volume Profile	70
		11.1.2. 11.1.3.		70 71
		11.1.4.	EBITDA Profile	72
		11.1.5.	Net Income Profile	73
		11.1.6.		74
		11.1.7.		74
		11.1.8.	Shareholder Equity	75
	11 2	11.1.9. Outputs for	Conclusion r LGW Second Runway Scenario	76 77
	11.2.	11.2.1.	-	77
		11.2.2.		77
		11.2.3.		78
		11.2.4.	EBITDA Profile	79
		11.2.5.	Net Income Profile	80
		11.2.6.	Cash Flow	80
		11.2.7. 11.2.8.	Debt and Shareholder Capital Shareholder Equity	81 82
		11.2.9.	Conclusion	82
	11.3.		r Both Runways Scenario	83
		11.3.1.	Volume Profile	83
		11.3.2.	Revenue Profile	83
		11.3.3.	Cost Profile	84
		11.3.4. 1175	EBITDA Profile Net Income Profile	85
		11.3.5. 11.3.6.	Conclusion	86 86
		± ±.0.0.		50



Glossary of Terms

- Air Journeys: Also referred to Journeys. A unit of measurement for the number of flights taken by passengers.
- Air Traffic Movement: Abbreviated to 'ATM'. Defined as an aircraft landing or taking-off for commercial purposes.
- Belly-hold: A term referring specifically to passenger aircraft (as opposed to freighters). This term refers
 to the hold of the aircraft that is utilised for the carriage of passengers' baggage and freight.
- **Capacity per ATM:** A unit of measure defined as the number of seats or freight capacity on each ATM. Often an average of a larger sample.
- Capacity: The total capacity of an airport or aircraft to transport passengers or freight.
- **Catchment Area:** Airports draw their passengers from within a catchment area. The size of the airport and its network affect the size of the catchment area. Typically, the smaller the airport the smaller the catchment area that it can draw upon.
- **Discovery Park Limited:** Also referred to as Discovery Park. An entity that is closely linked to Stone Hill Park Limited through shared ownership.
- Freight per ATM: A unit of measure defined as the number of tonnes of freight loaded on each ATM. Often an average of a larger sample.
- **Freight:** Also referred to as Cargo or Air Freight. This includes all shipments that are transported for commercial purposes on board the aircraft under an Air Waybill excluding 'Mail'.
- **Freighter:** An aircraft specifically designed for the transportation of freight. This type of aircraft has no seats fitted, and in their place, has a cargo hold.
- Full Service Carrier: An airline business model that includes carriers who have traditionally offered all services included in one ticket price. This includes carriers such as British Airways, Lufthansa, Air France-KLM and Virgin Atlantic.
- IATA Airport Code: A three letter code designated by IATA to many airports around the world. All major airports are assigned a code, the most commonly used in this report are.
- Kent Airport Limited: Formally Infratil Kent Airport Limited. An entity whose main purpose is the operation of Manston, Kent's International Airport.
- Kent Facilities Limited: Formally Infratil Kent Facilities Limited. An entity whose main purpose is the provision of facilities to the operator Manston, Kent's International Airport. This entity in effect owns the airport site.
- London System: Also referred to as London Area Airports. A term referring to six airports of London (LHR, LGW, STN, LTN, LCY, SEN).
 - o London City LCY
 - London Gatwick LGW
 - o London Heathrow LHR
 - \circ $\,$ London Luton LTN $\,$
 - \circ London Southend SEN
 - London Stansted STN
- Low Cost Carrier: Abbreviated to LCC. Low cost carriers are one of the major airline business models. Major European LCCs include Ryanair, easyJet, Norwegian, Wizz, and Vueling.
- Million Passengers per annum: Abbreviated to mppa. A standard unit of measurement for airport capacity or throughput.
- **Narrow-Body:** A type of aircraft, typically distinguished as one which has a fuselage wide enough for one passenger aisle. Includes aircraft such as Boeing B737 series and Airbus A320 family.
- **Passenger Movement:** A unit of measure referring to the number of passengers arriving or departing from an airport.
- **Passenger:** Abbreviated to PAX. The fare paying passengers on board an aircraft. Excludes those travelling on non-revenue tickets such as airline employees.
- **Passengers per ATM:** Abbreviated to PAX per ATM. A unit of measure defined as the number of passengers carried on each ATM. Often an average of a larger sample.
- **Peak Demand:** The demand at its highest point for an airport. There are several forms of peak demand, these include a daily peak (often early morning) and annual peaks (often around holiday seasons).
- **RiverOak Investment Corporation LCC:** Also referred to as RiverOak. An American investment firm that is seeking to acquire the Manston Airport site.
- **RTK:** Revenue tonne kilometre. A unit of measure in the freight industry. Calculated as the tonnes uplifted multiplied by distance flown.



- **Stone Hill Park Limited:** Previously Lothian Shelf (718) Limited. The current entity that owns Manston Airport.
- **Unaccommodated Demand:** A term referring to the demand that cannot be accommodated at a particular airport or combination of airports due to it exceeding the capacity available.
- Wide-Body: A type of aircraft, typically distinguished as one which has a fuselage wide enough for two passenger aisles. Includes aircraft such as Boeing 767, 777 and 787 series and Airbus A330, A340 and A350 family.



1. Introduction

1.1. Context

Thanet District Council ("TDC") appointed AviaSolutions to provide independent advice on whether a reopened Manston Airport might a have financially viable future as an operational airport.

The airport closed in May 2014 and the current owner, Stone Hill Park (formally Lothian Shelf 718), has submitted a planning application for a mixed-use development on the site, comprising 2,500 dwellings, general business and commercial areas which is reported to support the creation of up to 4,000 jobs, and a range of leisure and sports activities.

RiverOak Investment Corporation ("RiverOak") is an American investment firm that wish to acquire the Manston site and re-establish airport operations. The re-established airport would be freight focussed but would also offer passenger services along with ancillary businesses. RiverOak are seeking a Development Consent Order (DCO) under the Planning Act 2008 to compel the sale of the site as a Nationally Significant Infrastructure Project.

TDC is seeking guidance on whether the airport has a reasonable prospect of operating as a financially viable, standalone entity within the period of the Local Plan which extends to 2031.

AviaSolutions commenced this study on 13th July 2016.

1.2. Scope and Limitations

The scope of AviaSolutions work was set out in the procurement document issued in June 2016 by TDC and our proposal for services submitted in the same month. Specifically, the scope requested:

"The Council requires an independent assessment advising whether or not it is possible to run a viable and economically sustainable free-standing airport operation from Manston. The Council is seeking advice from an independent expert aviation consultant who can make this assessment within the context of the national and international air traffic market, the viability of airport operations at a national and international scale and likely future developments in airport operations."

Source: TDC Briefing Document

Our proposal and this subsequent report have been developed in the context of these requirements. It is therefore necessary to indicate specifically those areas which fall outside of the scope of our works, and to which we have given no credence in the application of our analysis. These areas include:

- Whether Manston Airport is an asset of national significance
- The effect of any scenario on the wider Kent economy, or subsequently the effect on the UK economy as a whole
- The legal, planning, environmental, or social effects of any scenario, or whether these elements would present any challenges
- The economic benefit or need for industrial or housing units in the Thanet area
- The comparison between any airport scenario and any other alternative use of the airport site
- Passing judgement on the use of the site beyond that of whether an airport may be viable
- We take a neutral view with regards to the local campaign groups, both those for and against the airport

It should also be noted that many of the stakeholders engaged by AviaSolutions sought to broaden the discussion to include a wide range of airport-related topics. Whilst this has provided useful context and highlights the political sensitivity of the airport, AviaSolutions study is restricted to commercial analysis and does not seek to provide any legal, environmental or socio-economic advice or comments.



1.3. Our Approach

AviaSolutions commenced the study with a review of the various documents that describe the history of Manston Airport, the local and national planning context and the current development proposals for the site. The two main aspects of our work however were seeking the views of stakeholders relevant to the specific topic of airport commercial viability, and an extensive analysis of the relevant air transport market.

In conjunction with TDC, we agreed the primary and secondary stakeholders to be contacted for this engagement. Our interview programme was not intended to canvass the views and opinions of the many parties and individuals with views, many strong held, about the airport and its future. It was intended to seek facts about its historic development and proposed future development from the two prospective developers (Stone Hill Park and RiverOak) and from a range of parties within the air transport and freight industries. It is these parties and their like who will determine whether commercial aviation activities could be viable on the Manston site. Whilst conducting these interviews, many companies and individuals spoke on the condition of anonymity.

Our analysis added to our existing knowledge of the air transport industry the specifics that are associated with Manston Airport, namely its historic traffic performance, details of its catchment area, and the experiences of previous airline and freight users of the airport. AviaSolutions has developed two models specifically for this study. The first assessed the capacity of six airports serving the London Area and how future passenger and freight traffic might be distributed between these airports including Manston, and the second was a financial model to assess the potential cashflow outlook for Manston Airport.

1.4. Report Structure

In this report, we first summarise the history of Manston Airport and describe the different visions of its future put forward by Stone Hill Park and RiverOak. We next describe different scenarios for possible air transport use of Manston Airport, before investigating the passenger and freight traffic potential of each scenario. We then describe our financial model, setting out the basis of our revenue and cost assumptions if Manston were to be brought back to use as an operational commercial airport. Finally, we bring together the different threads of our analysis and reach our conclusions on the financial viability of Manston Airport.

1.5. AviaSolutions' Qualifications

AviaSolutions has been appointed to provide an independent assessment of the prospects for Manston Airport. We are is an aviation management consultancy, established in 2001. In October 2012, GE Capital Aviation Services acquired 100% ownership, adding consultancy to the leasing business for which it is known. Since then, AviaSolutions has grown rapidly, building an airline business in addition to our traditional airport advisory services. Over the past 15 years AviaSolutions has earned a strong market reputation in a number of key areas:

- Airport Strategy and Support
- Airline Strategy and Support
- Airport and Aviation Transactions
- Air Service Development
- Regulation, Policy and Planning
- Passenger and Cargo Traffic Forecasting
- Route and Network Strategy
- Ground Handling
- Business and Commercial Advisory



2. Executive Summary

2.1. Summary

AviaSolutions was appointed by Thanet District Council ("TDC") to advise on whether viable airport operations could be re-instated on the site of Manston Airport. Following ownership by the Ministry of Defence, three separate private companies tried and failed to operate Manston Airport profitably and the airport closed in May 2014. TDC needs to prepare its next Local Plan looking forward to 2031, and has two proposals for the use of the site: an operating airport or a mixed residential, business and leisure development.

AviaSolutions has discussed the re-opening of Manston Airport with a number of organisations and individuals, and carried out a detailed assessment of the air transport market and the potential finances of a re-opened Manston Airport. On this basis of this work, we have concluded that it is most unlikely that Manston Airport would represent a viable investment opportunity even in the longer term (post 2040), and certainly not during the period of the Local Plan to 2031.

The assessment of financial performance of a re-opened Manston Airport is based on relatively favourable assumptions for Manston Airport. We would typically position the financial forecast as a 'High Case' as a number of tailwinds are required to deliver the financial forecast in terms of passenger and freight volume and the revenue yield that can be achieved. Throughout the research AviaSolutions has consistently taken a positive outlook with regards to the underlying demand assumptions. Specifically, this means that we have opted for the upper bounds of traffic, the upper bounds of unit operating revenue, the lower bands of unit operating costs, and minimal asset costs and capital investment requirements.

2.2. Background

Since the Ministry of Defence sold Manston Airport in 1998, three separate private sector investors have attempted to develop the airport as a viable commercial undertaking. These ventures have all been unsuccessful and have incurred substantial losses in the process. The airport closed in May 2014. TDC has undertaken extensive exercises to find new investors prepared to re-open the airport, but has failed to identify an appropriate party. One interested party, RiverOak Investment Corporation LLC ("RiverOak"), has though emerged from this process, and is interested in acquiring the site and developing Manston Airport as a freight airport. RiverOak has been critical of previous owners, considering that they were not sufficiently active in seeking to develop and market Manston as a freight airport. In contrast, the current owner of the site, Stone Hill Park Limited ("Stone Hill Park"), has brought forward plans to develop the area for mixed residential, employment and leisure uses. TDC has identified a need to understand whether an airport would be a viable use for the site, and whether there is a reasonable prospect of that occurring within the period of the Local Plan to 2031.

2.3. Historic Performance of Manston Airport

During its years of operation as a commercial airport, Manston had a range of air services to domestic and short haul Europe points, and handled around 30,000 tonnes of freight a year, almost exclusively imports of fresh produce coming on dedicated freighter aircraft. The scale and nature of the passenger traffic suggests that Manston has relatively few air journeys originating or destined for a catchment area of East Kent that it might reasonably be expected to serve: we estimate that demand from this catchment area is about a third of the size of the demand in a catchment area of Southend Airport. While we consider that a re-opened Manston Airport would attract some passenger services and regain freighter operations at a level similar to its historic performance, our financial assessment is that this would be insufficient to support financially viable operations of the airport.

2.4. Manston as an Overflow Airport for London

Manston is located in the South East of England, where there is a need for additional runway capacity. This issue has been researched extensively over recent years, including the Davies Commission which recommended in 2015 that a third runway be constructed at Heathrow. A decision on the new runway



capacity is expected to be made in October 2016. In addition to the recommendation for Heathrow, Davies also considered a second runway at Gatwick, opening up the possibility of alternative decisions, including of course that either both or neither runway may be approved. We have developed a detailed model of how future passenger and freight demand might be distributed around the six airports in the London area under different airport capacity scenarios, in order to assess how much unaccommodated demand would be generated by 2050. We have also assessed how much traffic might be attracted to a re-opened Manston Airport.

These traffic estimates have been inputs to a financial model which AviaSolutions has developed to assess Manston's viability to 2050. We have based our estimates of unit aeronautical revenue, commercial revenue and operating costs on those levels achieved at other UK airports of a similar scale to that projected for Manston. We have also assumed that the site could be acquired for £10 million, and that further capital expenditure of £27 million would be required to re-commission the site as a licensed commercial airport. We further assume that the business is financed initially through an equity injection from shareholders of £50 million with no debt funding.

The scenario recommended to Government by the Davies Commission is the construction of a third runway at Heathrow. Under this scenario, the forecast passenger traffic at Manston would initially grow to almost 2.5 million passengers per annum (mppa) immediately before the opening of the third runway in 2030, but would fall materially afterwards. Retained earnings would not become positive until around 2040, preventing payment of dividends to equity investors until around that date. EBITDA margin would become positive in the early 2030's and grow and reach 41% by 2050. On this basis, we would very much doubt that an informed private sector investor would consider an equity stake in Manston Airport.

The scenario which most supports the re-opening of Manston Airport is one in which no new runways are built in the South East of England in the period to 2050. In this scenario, forecast operating cash flow of Manston Airport is negative until 2025; re-financings of £20 million are required in both 2028 and 2029 to fund terminal expansion; and retained earnings remain negative until 2029 preventing the payment of dividends. Thereafter, financial performance improves significantly, but it is 2043 before EBITDA margin reaches 50%.

It should be noted that these conclusions are based on a set of assumptions that favour Manston Airport at all times, with examples including above market aeronautical yield, aggressive cost reduction projections and minimal acquisition costs, which, while in our opinion are achievable, would nonetheless require some significant management attention. This attention would be focused on two aspects, securing new business at advantageous aeronautical revenue per passengers from LCC's and structuring the business to take advantage of unit cost reduction through scale. These would not be assumptions which AviaSolutions would suggest are presented as a Base Case to an Investment Committee considering the proposition, but rather ones describing a potential upside scenario. In our experience, it is likely that an Investment Committee would not consider investing on this basis.

This scenario of no runway development in the South East of England before 2050 is also a low probability scenario in our view. It also carries a high risk that a decision in 2016 not to commission another runway could be reversed at any time in the future. If Manston were operational at the time a decision were reversed the impact on the business would be considerable, and the decision is not one in which the owners would have any control whatsoever To give just one minor illustration of the risk, it was reported in early September 2016 that Heathrow Airport Limited was considering requesting permission to operate an additional 19,000 ATMs each year, which if granted would reduce the traffic that might spill to Manston.

The other runway scenarios which collectively are more likely than 'no runway development', produce worse financial forecasts for Manston Airport.

2.5. Conclusions

AviaSolutions concludes that airport operations at Manston are very unlikely to be financially viable in the longer term, and almost certainly not possible in the period to 2031.



3. Manston Airport: History and Development Proposals

3.1. Introduction

In this chapter, we briefly describe the history of Manston Airport and the different development proposals that are currently being tabled. We also summarise the information and views that we gathered during our interviews with each prospective developer of the site.

3.2. Manston Airport History

The history of Manston Airport has been well documented in a series of reports and investigations about its prospects. Like many airports, it started life as a military airfield and played an important role during the Second World War. Although it continued as an Air Force base after the war, civilian operations were permitted. In 1998, the Ministry of Defence sold the site to the Wiggins Group plc, which endeavoured to build up commercial operations, including investment in an airline (EU Jet) to provide passenger services. However, the airline quickly ceased operations in July 2005 and the parent group (renamed Planestation), went into administration.

The following month, Infratil Limited acquired Manston Airport from the administrators, and sought to continue commercial air transport operations. However, without the support of a based airline, passenger numbers returned to the historically low levels experienced prior to EU Jet. In each year that Infratil Limited owned Manston it incurred losses of more than £3 million per annum and wrote off the purchase price of £17 million. Infratil disposed of the airport and associated liabilities in November 2013 for the notional price of £1.

Manston Skyport Limited completed its acquisition of the airport in December 2013, but in the face of continuing financial losses gave notice to staff in March 2014. The airport closed for operations on 15 May 2014.

TDC then explored the possibility of using a Compulsory Purchase Order (CPO) to buy the airport, and then sell immediately onto a private sector investor willing to use the site as a commercial airport. A month-long search yielded a small number of interested parties but further scrutiny indicated that none provided the Council with sufficient confidence that it would be indemnified were it to exercise its CPO rights. This led the Council to reach an initial conclusion in December 2014 that it was unable to find a CPO Indemnity partner.

At the request of RiverOak Investment Corporation (one of the previously interested parties), in May 2015 it started a review of this decision and in October 2015 reached the same conclusion. Nonetheless, at the start of 2016, the Council launched a further search for a CPO Indemnity partner, but this again proved unsuccessful.

In the meantime, the former airport site was sold in September 2014 to the current owners, Stone Hill Park Limited

3.3. Commercial Activity at Manston Airport

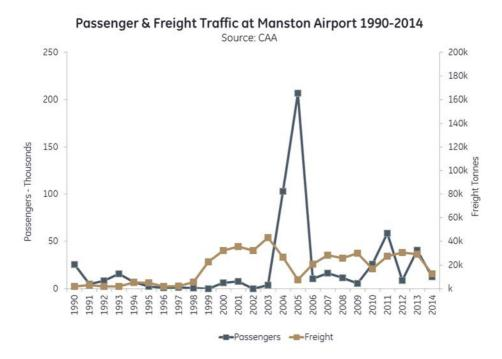
Immediately after Wiggins Group plc acquired the airport Manston saw an increase in freight traffic. This grew rapidly to circa 30,000 tonnes per annum, however the passenger element of the business stagnated. After Wiggins Group plc invested in an airline specifically for the region, EUJet, the airport saw rapid growth in passengers increasing to 200,000 in 2004. EUJet however, quickly fell into financial difficulty and ceased operations in July 2005 bringing an abrupt halt to the passenger growth.

In the years since, through the ownership of Infratil and Manston Skyport, freight volumes were maintained at circa 30,000 tonnes per annum. Passenger volumes increased with the introduction of Flybe in 2010 but



fell back as the routes were withdrawn. Most recently, KLM began operations from the airport in 2013 but were also withdrawn due to the announcement of the airports closure.

Since being taken into private ownership the airport has averaged 30,500 passengers and 25,000 tonnes of freight per annum, with the peak being 207,000 passengers in 2005 and 43,000 tonnes of freight in 2003.



3.4. Stone Hill Park Development Proposal

Stone Hill Park Limited has lodged a planning application with TDC to construct a mixed development of residential and business units on the site of the former airport.

Stone Hill Park set out its position with regard to the history of the airport, indicating its years of financial losses under various ownerships. The company also outlined the steps that had been taken by management and consultants, both when the airport was operational as Manston SkyPort, and when it came into its ownership, to revive the airport's fortunes. It should be noted that Stone Hill Park indicated that no documents or reports were available to evidence these efforts. Stone Hill Park concluded that the airport site would be better utilised as a redevelopment site than as an airport¹.

3.5. RiverOak Investment Corporation Development Proposal

RiverOak was perhaps the most interested party in TDC's search for an Indemnity Partner to support its consideration of a CPO. It has indicated that its plan for the re-opening of Manston Airport is based on attracting 10,000 annual movements by freighter aircraft.

During AviaSolutions interviews, RiverOak provided a high level review of why it wished to acquire the airport and its vision of the airport's future development. The strategy is to develop a freight hub with supporting passenger services. RiverOak criticised the previous owners' lack of effort to develop air freight traffic at Manston.



¹ The scope of this report does not extend to a consideration of other uses for the airport, and AviaSolutions is therefore not able to comment on the reasonableness or otherwise of the alternative use proposals.

RiverOak was unwilling to disclose any material detail of its Business Plan for reasons of commercial confidentiality. Therefore, the discussion over future viability was at a more generic high-level basis, with RiverOak not disclosing any traffic projections, revenue projections, cost base or specific airlines (passenger or freight) with whom it had discussed plans (with the exception of Ryanair). It did not name any parties that had given firm commitments to use a re-opened Manston².

A critical factor for RiverOak's proposal is that in order to establish an airport on the Manston site it will need to obtain ownership of the site from the current owners. They have not secured the site's sale through negotiation with the owners and are currently preparing for a DCO process, a part of which shall aim to demonstrate to the relevant authorities that the airport site is nationally significant transport infrastructure. If successful, RiverOak may then be granted the ability to purchase the site on a compulsory basis. Without this power, there appears little prospect at present of the group securing ownership.



² For the avoidance of doubt, AviaSolutions therefore does not offer any opinion about the reasonableness or otherwise of RiverOak's commercial plans for the airport.

4. Potential Development Scenarios

4.1. Introduction

In this chapter, we describe a number of possible development scenarios for Manston Airport. These scenarios have been developed on the basis of our experience of the air transport industry and provided the background for our discussions stakeholders within the air transport industry.

We first describe two scenarios (4.2 and 4.3) that consider possible developments at Manston with regards to cargo and passengers. These scenarios are considered in isolation from decisions made in relation to the provision of a runway in the London area. However, given that Manston is in the South East of the UK, its potential development is likely to be directly influenced by any runway decision. Consequently, we incorporate the first two scenarios into a wider consideration of possible developments in the London area in view of the possibility that Manston might provide some 'over-flow' airport capacity. These considerations are drawn together in our four distinct demand scenarios for Manston Airport.

4.2. Cargo Activity

In the past, Manston Airport was able to attract a certain level of cargo activity, and a potential future role would be for it to again serve this market. In our assessment, we assume as a minimum that Manston attracts this previous freight, totaling 30,000 tonnes per annum.

We also consider whether the scale of activity might be greater than experienced in the past. There would be two possible causes for this:

- The selection of the East Kent area by a major multinational manufacturing (e.g. an Asian electronics or white goods company) or retail group (e.g. Amazon) as the location of its distribution network. Such location decisions can have a significant impact on freight volumes. However the UK's planned exit from the EU leaves makes this less likely.
- As a consequence of their lower sensitivity to airport location, freighters are generally amongst the first category of traffic to be 'squeezed' out of busy airports. With the pressure on runway capacity in the South East of England, it is possible that freighters currently operating through the London airport systems might seek to move to an alternative airport. We discuss this further throughout the remainder of this chapter.

We also considered the role of integrators in the air freight market. Whilst general cargo traffic tends to be more flexible about the location of the airport it uses than passenger traffic, this does not apply to the major integrated freight operators. The business model of operators such as DHL, FedEx and UPS is based on a hub and spoke principle involving both aircraft and road feeder services: the surface element of the network has a greater requirement for a central location within the market being served. We consider the geographic location of Manston precludes it from being a suitable base airport for an integrator in particular when compared to UK competitors such as East Midlands Airport.

4.3. Regional Passenger Airport

Manston Airport played a role from the early 2000s until its closure as a local airport serving the East Kent region. Although our research and analysis (described in Section 5) has indicated that its core catchment area produces significantly less demand for air travel than the area around Southend Airport, we consider that it might nonetheless be able to support an operation equivalent to one or two 150-200 seat passenger aircraft operated by a LCC based at Manston. However, the longevity of such a development may be limited since if a new runway were to be built at Heathrow or Gatwick, the LCC concerned would in all probability transfer its aircraft to the new runway. There are many reasons why these aircraft would be rebased, including:

• Gaining access to vitally important catchment area



- Competitive positioning, the major LCCs are likely to fiercely compete and attempt to gain first mover advantages
- The airlines will need to base multiple aircraft at the airport with a new runway in order to achieve economies of scale on the cost lines of their business
- Securing slots at valuable airports to secure slots
- Airlines have finite resources, including the number of aircraft they have to operate. A major structural change in the runway capacity environment will demand that those resources be reviewed and the optimum allocation revised.

In our analysis we make the assumption that the airport quickly ramps up to 800,000 passengers per annum on this basis until such a time as a new runway is opened, at which point the aircraft are re-based and the passenger traffic lost. This volume of annual passengers is equivalent to two B737-800 based aircraft with a typical LCC seat configuration. We also assume that Manston would not feature in the network plans of airlines for non-based aircraft.

4.4. Runway Development in the South East

The shortage of airport capacity in the South East of England has been widely debated for many years, if not decades. The most recent public investigation was undertaken by the Davies Commission which reported to Government in 2015. No decision on its recommendation to provide a third runway at Heathrow has yet been made, although one is expected in October 2016. Even if a decision is made as currently planned, it could be ten years or more before that runway would be operational. The Davies Commission considered a long list of possible locations for additional runway capacity in the South East, although it should be noted that Manston Airport (still open at the time) was not one of them, and despite its available capacity a new runway was still deemed necessary.

The Commission short-listed two schemes at Heathrow for a third runway (LHR3) and the provision of a second runway at Gatwick (LGW2), and recommended LHR3. During the next ten years, there will be a shortage of airport capacity in the South East, leading to a scenario in which Manston acts as an overflow airport for demand that cannot be accommodated elsewhere. We consider that there are four possible outcomes from the Government's current decision process:

- Build LHR3: While in line with the Davies Commission recommendation, this choice would nonetheless be the most controversial, and probably take the longest time to deliver.
- Build LGW2: It is likely that a runway at Gatwick would be available earlier than at Heathrow. It is
 probably the outcome that would be least supportive of a re-opening of Manston Airport, since
 Gatwick is the closest airport to Manston, and a runway there is likely to be operational several years
 before one at Heathrow.
- Build both: Should Government indicate that its policy would permit both to be built, Gatwick shareholders might well conclude that while its runway could be operational first, there would be a significant risk of loss of traffic to Heathrow as and when its additional runway opened.
- No expansion: It is possible that Government will not sanction any runway expansion in the South East. It is the outcome that would be most supportive of a re-opening of Manston Airport, albeit an outcome that could be reversed at any time in the future, thereby depriving a re-opened Manston of traffic.

It is feasible that there would be a legal challenge, irrespective of which of the above possibilities were chosen (possibly less so with the fourth 'do nothing' option), further delaying the opening of a new runway. It is unclear whether the Government's decision would indicate simply its preferred location with the airport operator then following the normal planning process to obtain the necessary permissions, or whether it would seek to provide the permissions through a Parliamentary process.

4.5. Dynamics of Traffic in the London Airport System

The six airports of the London Airport system all have different owners, and each has a particular characteristic in the traffic which it handles. However, there is a dynamic in the distribution of traffic between the airports, which also have a particular hierarchy.

Heathrow is the premier airport, and there are numerous examples of airlines moving services there when they are able to do so. This has been evidenced with airlines purchasing slots from incumbent Heathrow



airlines, for example in February 2016 Oman Air purchased a pair of Heathrow slots from Air France-KLM for a reported \$75 million.

Gatwick is clearly the second airport in the system, and secondary slot trading is also beginning to take place. The airports of Stansted and Luton to the north of London play similar roles in supporting the low cost airline market. London City Airport is very much a niche airport and has marginally relieved pressure on Heathrow by serving an increasing range of short haul (often business-oriented) destinations. The least busy airport is Southend which has grown again in the last few years as a result of easyJet basing two to three aircraft at the airport.

4.6. Model Scenarios

Before the construction of a new runway at Heathrow and/or Gatwick, there is expected to be a shortage of airport capacity with passenger demand growing. We have developed a simulation model to estimate the size of unaccommodated demand at one airport, and how the demand might respond to an airport capacity shortage. Our demand cascade follows the form of:

- Some passengers using the airport to connect between flights will choose to use other airports as their connection point (voluntarily to avoid over-crowded facilities and delayed flights, or as a consequence of airlines increasing fares to such passengers);
- Some passengers will choose not to travel, or not to travel by air (as air fares are increased);
- Some passengers will endeavour to use another London airport; and
- The remaining potential travellers are available for attraction by UK airports other than the six London area airports.

We have used our experience and discrete analyses to determine the likely sizes of the first two categories above, and then estimated the passenger handling capacities of the airports. In general, this is based on the number of Air Transport Movements (ATMs) that each airport's runway system can handle³ and the average number of passengers per ATM at the airport. There is a long-term and widespread trend for passengers per ATM to increase, meaning that the passenger handling capability of an airport can grow even though there may be no change in the number of ATMs that it can handle. We have also divided the maximum ATMs between passenger and freighter operations, maintaining freighter operations at the average level seen over the five years 2011 to 2015⁴, except at Stansted. Within this model we have also considered freight demand and the ability of airlines to carry this demand, either on the dedicated freighter ATMs or in the belly-holds of passenger aircraft.

Once the total unaccommodated demand for the London System has been identified we then apply analysis to identify the share of this unaccommodated demand Manston might attract. These 'spill' demand scenarios are in addition to the base loads of 800,000 passengers (up until a new runway) and 30,000 tonnes of freight. Our demand scenarios are therefore:

- LHR3: The spilled passenger demand Manston would capture if a third Heathrow runway were developed and in addition 800,000 passenger per annum and 30,000 tonnes or freight per annum until FY2030.
- LGW2: The spilled passenger demand Manston would capture if a second Gatwick runway were developed and in addition 800,000 passenger per annum and 30,000 tonnes or freight per annum until FY2025.
- Both: The spilled passenger demand Manston would capture if a third Heathrow runway were developed and a second Gatwick runway were developed and in addition 800,000 passenger per annum and 30,000 tonnes or freight per annum until FY2025.
- No Runway: The spilled passenger demand Manston would capture if no new runway were developed and in addition 800,000 passenger per annum and 30,000 tonnes or freight per annum until FY2050.

⁴ One of Stansted's S106 conditions specifies the division of ATMs between passenger and freighter, with freighter ATMs being 20,500 per annum, and passenger ATMs 243,500 per annum



³ In the cases of Heathrow, Stansted and London City there are also statutory limits

4.7. Development Options Outside of Scenarios

We have not included in the possible scenarios any development that does not include commercial air transport operations. Hence, we do not consider the potential use of the Manston site as; a Maintenance, Repair and Overhaul (MRO) centre, an aircraft refurbishment or fit-out location, aircraft 'tear-down' or storage centre, or flight training facility. These and similar activities are often sought by owners of airports with low levels of aircraft activity as a means of generating ancillary revenue to boost income. However, the operators of these businesses are often flexible about the location of the works, and as such, the businesses providing these types of activities are highly sought-after by existing airports and the businesses are able to negotiate favorable commercial terms.

Given the intense competition that exists for these types of business, in our judgment no private sector investor would re-open Manston Airport based primarily on this type of activity. Similarly, while the site has an historic position in aviation and has a heritage centre, and this activity could add to viability, this would be only a marginal financial contribution and would be dependent on there being a commercially viable airport around which to build such an activity.

We also discounted the possibility of Manston developing as a business aviation (GA) centre: it is simply too distant from London to be an attractive offering to corporations and high net-worth individuals using private jets and would struggle against established airports such as Farnborough and London City.



5. Passenger Analysis

5.1. Introduction

In this section, we discuss the passenger market both at Manston and in the London Area as a whole. We then explore the potential demand scenarios outlined in section 4.6.

5.2. Historic Passenger Traffic at Manston Airport

Various passenger services have operated at Manston Airport in the past. In general, they were consistent with the type that might be expected at a small UK regional airport, namely scheduled services to major short haul domestic and European destinations, supplemented by charter flights to the more popular Mediterranean holiday resorts.

Passenger volumes peaked in 2005, when EUJet, then a subsidiary of Planestation, was operating from Manston Airport. A large number of destinations were served, although EUJet was achieving a load factor of only 41% when it ceased trading in July 2005.



Destinations/Origins of Manston Airport Passengers, 2005

Airport	Passengers	Airport	Passengers
Edinburgh	32,259	Gerona	6,177
Dublin	26,879	Newcastle	5,118
Amsterdam	16,600	Belfast	4,563
Manchester	15,091	Barcelona	4,351
Malaga	14,119	Ibiza	3,657
Prague	10,434	Shannon	2,897
Nice	9,848	Valencia	2,316
Murcia	9,774	Glasgow	2,200
Alicante	7,822	Madrid	2,077
Palma	7,584	Other international	12,186
Geneva	6,801	Other domestic	18
Faro	6,502	Total	209,273

Source: CAA Airport Statistics



After EUJet ceased trading, passenger volumes fell dramatically, and remained persistently below 20,000 per annum until 2010/11 when Flybe commenced some limited flying to domestic destinations. The service to Manchester performed poorly, with an average load factor of 26% (source: CAA) and was soon terminated. A Belfast service had a marginally better load factor at 44% but ultimately was unsustainable. The highest performing route in terms of load factor was to Edinburgh which reached a load factor of 53% Passengers were mainly outbound from Manston and travelling for personal or leisure reasons resulting in fare yields being relatively low. The culmination of this poor demand resulted in Flybe ceasing services from the airport (source: Flybe Interview).

In 2013, KLM commenced a twice daily service on weekdays from and to Amsterdam, aiming to feed its connecting hub at Schiphol as well as facilitating travel to and from the city. KLM operates to many airports in the UK on this basis and in 2013, KLM carried nearly 36,000 passengers. However, in that same year, a further 48,000 passengers from Manston's core catchment area travelled to Amsterdam from other London Area Airports, meaning that the Manston service captured just 42% of the demand that arose from Manston's core catchment area (albeit services started only in April 2013).

Passengers to Amsterdam, 2013

Passengers to Amsterdam from Manston Catchment Area, 2013
22,008
20,048
4,091
1,932
596
48,675
35,854 (42%)
84,529 (100%)

Source: CAA Passenger Survey (N.B. Southend not included in survey)

5.3. Local Demand

We have defined an area of eastern Kent as Manston's core catchment area, as shown in the diagram below.



To gauge the demand from Manston Airport's core catchment, we analysed the number of journeys from the core catchment to a basket of easyJet destinations (using Southend Airport's easyJet network as a typical example). The London airports captured 517,000 air journeys to these UK domestic and short haul



European destinations⁵. This figure does not include the small number of passengers that travelled via Manston to Amsterdam in the first three months of the year.

District	Passengers from Manston's Catchment Area
Ashford	59,463
Canterbury	78,339
Dover	48,575
Maidstone	74,279
Medway	131,123
Shepway	41,159
Swale	47,074
Thanet	37,315
Total Using London Area Airports	517,327
Passengers on Services from Manston	12,344
Total Catchment Area Passengers to these points	529,671

Source: CAA Passenger Survey (N.B. Southend not included in survey)

In contrast, in 2014, the core catchment area for Southend generated more than 580,000 passengers to and from these points flying from the other London Airports. This is in addition to the passengers carried by easyJet from Southend to these destinations.

A proportion of the passengers that used services from Southend will have come from outside the airport's core catchment area. The analysis indicates that the maximum proportion of demand from a core catchment area that a small airport might attract is around 60%. This assumed percentage capture is broadly in line with the 42% capture by KLM from Manston during its first nine months of operations in 2013.



Airport Used	Passengers from Southend Catchment Area
Gatwick	270,450
Stansted	251,443
Heathrow	21,978
London City	20,868
Luton	16,820
Total using London Area Airports	581,559 (38%)
Passengers on easyJet services from Southend	959,523 (62%)
Total Catchment Area Passengers to these points	1,541,082 (100%)
Courses CAA December Survey (N.D. Couthand not include	

Source: CAA Passenger Survey (N.B. Southend not included in survey)

If this same percentage were applied to the 2014 demand from Manston's core catchment area, it suggests that the maximum number of passengers that might be attracted to these points on services from a re-opened Manston would be some 330,000 per annum (529,000 × 62%). To sustain operations, it is therefore conceivable that Manston would, like Southend, almost certainly need to attract passengers from outside its catchment area. Southend is some 55 minutes from central London by rail (with pedestrian access between airport terminal and station), while Manston is scheduled to be 75 to 105 minutes from

⁵ Barcelona, Belfast, Amsterdam, Faro, Alicante, Ibiza, Malaga, Jersey, Palma. Geneva, Venice, Edinburgh, Berlin, Krakow, Tenerife



Central London. Manston would face a significant challenge to match Southend's attraction to passengers from central London.

Train to London from air	rport, (Assumes Ramsgate (connection for Manston)
	port, masumes numsyute v	

anston
nutes quicker
nutes quicker
nutes quicker
nutes quicker
ole
nutes quicker
ר

Source: Airport website, national rail

This potential level of passenger demand at Manston for short haul services would be approximately equal to that which could be handled by one 150 seat narrow-body aircraft (such as a Boeing B737 or an Airbus A319) operated by an LCC based at Manston.

5.4. Airline Interviews

AviaSolutions spoke to several passenger airlines with regards to potential future operations at Manston airport. More detailed notes are provided in Appendix A.

Ryanair provided the most positive indication of future service concluding that:

'Ryanair are constantly reviewing their network and remain open to approaches from any airport. If the airport became operational, the airline would review its potential and fit within the wider airline network in due course, and is available to discuss terms with the owners at any time' Ms. Kate Sherry, Deputy Director of Route Development, Ryanair

Whilst Ryanair remained somewhat open to the possibility of future services, it was in our opinion, far from a commitment to serve Manston airport if it should re-open. We received a similar positon statement from KLM, effectively citing that a re-opened Manston would be included in the annual network review.

Discussions with other carriers indicated a less positive outlook for the airport, with Flybe, an airline that had previously served Manston stating:

'It is unlikely that, even if Manston should reopen, the airline would choose to serve the airport.' Mr. Martin Pearce, Flybe

Other airlines and individuals interviewed had similar stances, stating that:

'...Manston would not be a consideration for us...' Major European LCC

and that:

'Following the BREXIT vote many airlines will be considering their approach to the UK. During a period of uncertainty, it will be difficult for Manston to convince carriers to open routes to the airport'

Ex-Director of Network Route Development for Major European LCC

We also discussed with a major UK carrier its views on Manston Airport as part of an operational resilience strategy. This is an aspect of the airport which has been made promoted as a potential benefit to the UK aviation sector. Flight Operations within an airline is a highly scrutinised function, in particular with regards to fuel and diversionary airport selection. When calculating a Flight Plan, airlines plan contingency fuel based on regulatory standards that ensure sufficient fuel is available upon landing, meeting this minimum landing fuel is a core part of the duty of all aircraft commanders. Our contact stated that:



'It is my personal view that Manston does not offer any safety or resilience benefits of a material nature to the UK system. The airport is located in close proximity to six London airports which offer excellent resilience already'

Manager, Flight Operations, Major UK Carrier

Based on AviaSolutions interviews in relation to passenger services, we conclude that whilst there is some notional interest in passenger services at Manston Airport, no airline was committed at present, or in the future seeking to serve to the airport should it re-open. No airline wished to give any more commitment beyond that it would consider Manston as part of their process of reviewing their network.

5.5. Potential Overflow from London Area System - Model

We outlined in Section 4 the principles on which we have based our model of how passenger traffic might cascade around the London Area Airport system. In this section we set out the main assumptions and results.

Capacity

The starting point of our assumptions is the ATM capacity of the London airports. At a number of airports, the ATM capacity has a statutory cap (as opposed to an estimate based on its physical capacity). At these airports we have assumed up to 97.5% of the movement cap to reflect constraints on the optimal scheduling and peak demand profiles.

Airport ATM Capacity

Allpoit Alle Co	ipucity	
Airport	Annual ATM Capacity	Comment
Heathrow	480,000	With two runways. Statutory limit
	720,000	With three runways, from 2030 if added
Gatwick	280,000	Estimated capacity of single runway
	480,000	With two runways, from 2025 if added
Stansted	264,000	Statutory limit. Includes 20,500 for freight flights
Luton	100,000	Estimated. Statutory passenger cap of 18 mppa
London City	111,000	Statutory cap (noise-adjusted) - passenger limit of 6.5 mppa
Southend	53,300	Statutory cap

These ATM capacities are converted into a passenger capacity by multiplying by the average number of passengers per ATM. Passengers per ATM have historically increased over time as a result of larger aircraft with more seats and the increase in the number of seats occupied (the load factor).

We have assumed a continuation of this trend, although at a rate of 0.5% per annum, much lower than seen in recent years. It may be seen that even by 2050, the number of passengers per ATM with this assumption never exceeds 200 at any airport. This assumption acts to increase the demand that cannot be accommodated at the six London Area airports. However, it is likely that when faced with runway capacity constraints, airlines will increase passengers per ATM at a faster rate than would otherwise be the case. Our assumed rate of increase is consequently likely to lead to an over-estimation of the demand that is available to be handled at Manston.

Passengers per ATM								
Airport	Passengers per ATM			CAGR	CAGR	Pax per		
	2011	2012	2013	2014	2015	2011 to 2015	2015 to 2050	ATM 2050
Heathrow	146.6	149.5	155.0	156.8	159.7	2.2%	0.5%	190.2
Gatwick	137.9	142.5	145.2	149.7	153.5	2.7%	0.5%	182.8
Stansted	142.3	144.1	146.3	149.2	155.9	2.3%	0.5%	185.6
Luton	136.4	139.0	141.8	143.3	145.1	1.5%	0.5%	172.8
London City	49.2	46.9	49.7	52.0	54.5	2.6%	0.5%	64.9
Southend	33.8	84.9	102.4	95.5	100.4	5.7%*	0.5%	119.5
* 2012 to 2015								

* 2012 to 2015



Demand

We have based our forecasts of future passenger traffic on those set out in the Davies Commission Report - unconstrained carbon traded forecast (the most optimistic). Given that the early forecast volumes have been superseded by actual performance, we have uplifted the forecast figures to reflect actual demand seen across the London System in the intervening years.

Demand Allocation London System

Demand is then compared to capacity available, and assigned to the airport which Davies assumes is its natural first choice. The greatest demand is for Heathrow, and traffic not accommodated there is assumed to (a) spill to other non-London Area airports for connecting traffic, (b) 5% is assumed not to travel (by air), or (c) spill to Gatwick.

A similar process is then followed for Gatwick, with any unallocated demand being allocated to one of the other four London Area airports, until each has reached its capacity. At this point, any unaccommodated demand becomes available for other airports outside the London System to handle. We summarise below the forecast demand at the London Area airports in 2050 for each of our defined scenarios, together with unaccommodated demand.

Forecast Passenger Demand (mppa) at London Area Airports, 2050

Airport	Scenario				
	LHR R3	LGW R2	Both	Neither	
Heathrow	134	89	134	89	
Gatwick	51	88	88	51	
Stansted	45	45	45	45	
Luton	17	17	17	17	
London City	7	7	7	7	
Southend	2	2	2	2	
Unaccommodated	44	40	5	79	

Unaccommodated Demand (mppa) by Scenario and Year

Year	Scenario				
	LHR R3	LGW R2	Both	Neither	
2020	5	5	5	5	
2025	11	9	9	11	
2030	17	6	2	25	
2035	9	9	4	36	
2040	16	16	5	49	
2045	27	27	3	61	
2050	44	40	6	79	

Demand Allocation - Regionals

This Unaccommodated Demand is potentially available to airports other than the six London airports and specifically to airports in regions other than the South East as well as to Manston. Using CAA data, we have calculated the origin and destination distribution of passengers at the London Airports split by the part of the UK they are travelling either to or from. This indicates that 49% of total passengers are travelling to or from Greater London and 4% to or from Kent. We have assumed that the distribution of future Unaccommodated Demand matches the pattern of demand seen in 2014, such that if 100 passengers were unaccommodated, 49 of those are travelling to or from Greater London and 4 to or from Kent.

We have then estimated how much of this Unaccommodated Demand Manston may reasonably be assumed to capture. Given its location in Kent it is reasonable to assume it would capture a large share of the Unaccommodated Demand for Kent (4 passengers in the example above). We have assumed that this share is 90% (90% of the 4 passengers). Applying a similar logic, we assume that the Greater London passengers would have more choice and therefore Manston would capture a smaller share of this market. We have assumed Manston will captures 10% of the Greater London market (10% of the 49 passengers).



It is also important to recognise that currently 27% of passengers using the London Area airports do not have origins or destinations in the South East region, but use surface means to access the air services at the London airports. It is our view that airlines will consider adding additional capacity at airports to the North and West of London (potentially Southampton, Bournemouth, Cardiff, Birmingham, Manchester) to dissipate this excess demand and permit the London System to absorb the demand growth in the Greater London area. These non-London airports, in general, have a wider catchment area already provide services from many carriers with the associated economics of scale and mature presence in these markets.

Surface Origin/Destination of Terminating Passengers at London Area Airports, 2014 (mppa)							
Area	LHR	LGW	STN	LTN	LCY	Total	%
South East	36.0	28.1	11.6	10.2	3.3	84.2	73%
of which							
Greater London	24.9	15.0	10.1	5.3	3.1	56.7	49%
Kent	0.9	2.5	0.4	0.1	0.1	4.1	4%
Other UK regions	11.3	7.2	7.5	5.0	0.3	31.2	27%
Total Terminating	47.3	35.2	19.1	10.2	3.6	115.4	100%
Connecting	25.8	2.6	0.8	0.2	0.1	29.5	
Total Terminal	73.1	37.9	19.9	10.4	3.6	144.9	

c --· ·· -. . .. ta 2014

Source: CAA Passenger Survey

In addition to this overflow of unaccommodated demand, in each of our scenarios we have added the introduction of an LCC base of two aircraft supporting 800,000 passengers per annum from 2018, equivalent to two Ryanair B737-800 aircraft. This base continues at Manston until a new runway is opened at Heathrow and/or Gatwick. In the year when new capacity is introduced, the Manston based aircraft are assumed to transfer to the airport with the new runway, as the airline concerned seeks to establish presence at that airport at the same time as consolidating its operations in the London area.



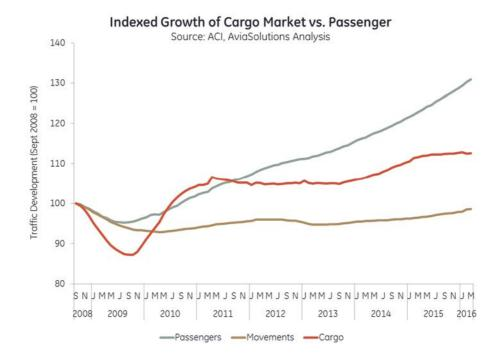
6. Cargo Analysis

6.1. Introduction

In this chapter we examine the air cargo market and its overall prospects. We also consider how freight traffic might develop at Manston Airport in our scenarios.

6.2. Overall Cargo Market

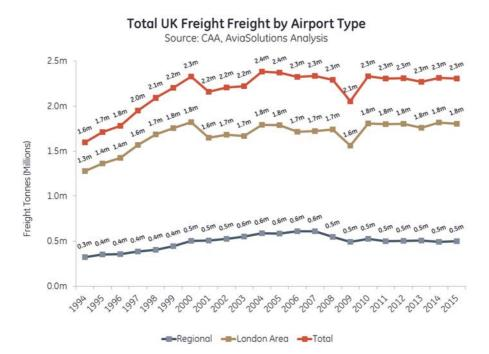
The air cargo market declined significantly after the global financial crisis of 2008. Although cargo volumes recovered to previous levels within two years following the crash in 2008, growth over the last five or six years has been modest.



A similar pattern has been observed in the UK. Indeed, total air freight handled at UK airports has been virtually constant at around 2.3 million tonnes per annum since 2000, with the exception of reductions immediately after the start of the recession in the early 2000s and the financial crisis in 2008. Prior to this period, demand for air freight had grown at CAGR of 8% since 1990.

There is a reasonably even split between freight set-down (imports for international freight) at 52.5% and freight picked-up (exports) at 47.5%. More than 95% of UK air freight in 2015 was international.





Within this national context, individual airports' performance has varied, with the five London area airports (Heathrow, Gatwick, Stansted, Luton and City) increasing their aggregate share slightly to just under 80%, with regional airports reducing by an equivalent amount.

The busiest airport for freight has consistently been Heathrow, responsible for two thirds of the country's air freight. This position owes much to the very considerable cargo capacity in the holds of the wide-body aircraft providing the many long haul passenger services from the airport. In contrast, East Midlands' position as the second busiest freight airport is due to its role as the centre of the UK distribution network of the integrated cargo carriers, especially DHL but also UPS and Royal Mail. Stansted is preferred by FedEx and is also used by the cargo operations of a number of airlines. These included British Airways before it discontinued its all-freighter operations in April 2014 and switched to the freighter operations of Qatar Airways.

It has been argued by, for example, York Aviation on behalf of the Freight Transport Association that the stagnation of growth in UK air freight market since 2000 has been caused by a lack of airport capacity in the London area and specifically at Heathrow. Whilst the lack of ATM growth at Heathrow has undoubtedly hampered the development of the national air freight market, it is also true that over this period there was adequate airport capacity available at both Stansted and Manston to support additional dedicated freighter movements. Freighter movements at Stansted decreased over the period⁶, while Manston closed. This strongly suggests that the stagnation of UK airfreight is not a consequence of capacity constraints given the excess capacity at Stansted and Manston.

Air freight activity in the UK is highly concentrated, with just six airports handling 95% of the UK's air freight volume.

⁶ Stansted's freight ATMs declined from 13,967 in 2000 to 9,956 in 2015



Freight by UK Airport

Airport	Freight (2013	Tonnes) 2015	% of 2015	Cumulative Share	% carried on Freighters in
			Total		2015
Heathrow	1,422,939	1,496,551	65%	65%	5%
East Midlands	266,968	291,689	13%	78%	100%
Stansted	211,952	207,996	9%	87%	100%
Gatwick	96,724	73,371	3%	90%	0%
Manchester	96,373	100,021	4%	94%	10%
Manston	29,306	-	0%	94%	100% (2013)
Belfast International	29,288	30,389	1%	95%	100%
Luton	29,074	28,008	1%	97%	96%
Birmingham	21,067	7,164	0%	97%	0%
Edinburgh	18,624	19,322	1%	98%	99%
Total	2,267,812	2,304,345			30%
Sourco: Analysis of					

Source: Analysis of CAA Statistics

In 2015, there were around 60,000 ATMs by all-freight aircraft across UK airports. These were split almost equally between international and domestic operations. Freight movements are relatively concentrated on a small number of airports, with East Midlands and Stansted accounting for 64% of movements in 2015.

Airport	Domestic	Freighter ATMs International	Total	Int. as % of 2015 Total
Heathrow	3	2,385	2,388	8%
East Midlands	9,603	12,516	22,119	42%
Stansted	3,445	6,511	9,956	22%
Gatwick	0	3	3	0%
Manchester	205	830	1,035	3%
Belfast International	4,091	17	4,108	0%
Luton	183	1,519	1,702	5%
Birmingham	0	0	0	0%
Edinburgh	3,883	1,088	4,971	4%
Other	10,136	5,032	15,168	17%
Total	31,549	29,901	61,450	100%

Source: Analysis of CAA Statistics

It is important to note that, in the UK market, only 30% of airfreight is carried on dedicated freight aircraft. This is substantially less than the global average, where approximately 56% of RTK's are transported on freighters. In part, this disparity is due to the excellent belly-hold networks available from UK airports and in particular from Heathrow.

As passenger demand increases additional belly-hold capacity will enter the market. This capacity growth is unhooked from the demand scenario for belly-hold cargo and can result in excess capacity in the market. As a result airlines will often sell this belly-hold capacity using a marginal cost pricing structure. This pricing structure does not need to account for the high cost of the aircraft and must only meet the additional marginal cost that each kilogram of cargo incurs. Through the application of this pricing

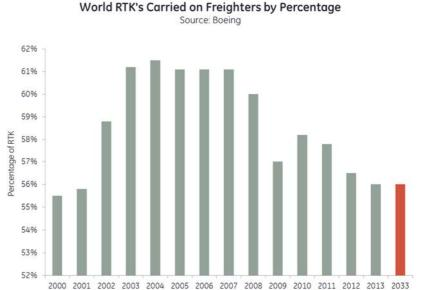


structure, belly-hold cargo often undercuts the minimum price that can be charged on dedicated freighter operations.

As a result of this market dynamic, an airport focused on airfreight carried by dedicated freighters may be overly exposed to a declining or stagnant total market, or at best to a market that is not exposed to strong potential.

However, there are some elements of the market that appear to be limiting the increase in belly-hold capacity. These include

- Some of the newer aircraft types have a smaller bellyhold cargo capacity than the aircraft they replace; and
- Low Cost Carriers (such as easyJet and Ryanair) are gaining market share but generally ignore the freight market.



Manston

Before its closure in 2014,

Manston Airport was the sixth busiest airport in the UK for freight. For the last ten years of operations the airport handled between 25,000 and 30,000 tonnes of freight annually, representing just over 1% of the UK market (refer table 'Freight by UK Airport' on previous page)

In 2013, the overwhelming majority of the airport's freight was carried on all-freight aircraft, CargoLux being the primary operator. There were 511 freighter movements (landings or take-offs) during the year, with an average of 57 tonnes of freight per movement. In reality Manston was almost exclusively used for imports, and this averaged 107 tonnes per

Tonnes

Freight

import, with virtually no export volume.

6.3. Freight Industry Interviews

Our discussions with representative of the cargo industry indicate that much of the cargo at Manston was fresh produce from Africa. The airport was popular with shippers as it was uncongested, offered good quality handling services (provided by airport staff) and the airport charges were competitive. While it is close to continental Europe, airlines/shippers nonetheless had to incur the costs of flying freight aircraft virtually empty



on the return leg to their base airport (e.g. Luxembourg, Ostend and Liege) after off-loading. When Manston closed, it is understood that some movements transferred to Stansted, whilst others switched to airports on the near-Continent and their loads trucked across the Channel to the UK.

Our primary interest in interviewing representatives of the freight industry (current and former executives), and previous users of the airport was to assess potential future use. It was clear from these discussions that whilst the airport clearly offered a professional service, the strategic position of the airport was a clear disadvantage.

'Airlines base the decision on where to operate their freighters based on a multitude of factors. However, the overriding factor is based on where investments in infrastructure have been made by



their clients, freight forwarders. These capex investments by freight forwarders are required to ensure they maintain economies of scale through their transit facilities and distribution centres. In the UK, these investments are centred at Heathrow, and more recently Stansted' Senior Executive in Cargo Division for airline operating freighters at Stansted.

The individual went on further to discuss the possibility of relocating his freighters to Manston Airport and was unequivocal in his position:

'The airline would be extremely unlikely to consider moving services to Manston, even if we were no longer able to serve Stansted, regardless of the commercial terms offered. If the airline had to move services, we would consider East Midlands and Manchester or other centrally located airports before Manston'

Senior Executive in Cargo Division for airline operating freighters at Stansted

This view was echoed by Mr. Stanley G. Wraight, a cargo professional with a global reputation, and over 40 years' experience in the cargo industry:

'The conclusion is there is virtually no incentive for operators to move operations to Manston, there are alternative UK airports that offer competitive services on reasonable terms. The UK doesn't need another airport for freight that has no USP. If Manston were to be developed it would be essential for it to gain a niche market such as becoming an Amazon or Alibaba e-commerce base' Mr. Stanley G. Wraight – Senior Executive Director Strategic Aviation Solutions Limited

Balancing this view were those of an air cargo charter broker who had previously used Manston for charter services. The airport had offered excellent service and, while the broker's use might be for a moderate level of ATMs, it would be keen to re-establish a presence, provided the right commercial terms could be agreed:

"...we would certainly be interested in using the airport again if it re-opened but in order to do so, we would be looking to secure competitive rates for landing, parking and screening charges..." Air Cargo Charter Broker – UK

We conclude therefore that there is limited interest from the cargo industry in using a re-opened Manston Airport for air freight. The larger scheduled freighter operators are unlikely to relocate their services to the airport, particularly if the airport does not have a unique product offer. We believe it is more likely that were Manston Airport to re-open, the most likely role would be to serve smaller freight operators and the larger operators on an *ad-hoc* basis. There is no compelling reason to believe that the airport would be able to generate appreciably more freight activity than previously, other than in the context of a shortage of airport capacity in the London area.

6.4. Potential Future Freight Operations - Model

Based on our research and analysis, it is AviaSolutions' view that if Manston were to re-open as an airport, it would attract some dedicated freighter operations. However, in the absence of a firm commitment from a multinational to establish a distribution centre near Manston, the growth of freight activity at the airport would be in line with historic performance, with incremental growth resulting from a general expansion of the UK cargo market and a diversion of freighter flights if these were constrained at Stansted.

Demand

There are very few national forecasts for the development of air freight. One example is the report developed by Oxford Economics and Ramboll for Transport for London as part of the investigation of the development of an estuary airport for London. A potential cause of the stagnation of growth in air cargo since 2000 was identified as the increase in oil and jet fuel price. Trend forecasts were based on average growth from 2000 to 2012 (the Lower Bound) and from 1990 to 2012 (the Upper Bound). The difference in growth rates of the two periods produce very different forecast outcomes.

Average Annual Growth

Period

UK



Belly Hold Cargo	1990-2012	2.95%	2.87%
Belly Hold Cargo	2000-2012	0.49%	0.48%
Dedicated Cargo	1990-2012	2.76%	3.52%
Dedicated Cargo	2000-2012	0.02%	0.40%

Source: Oxford Economics

We note that despite being one of the world's leading economics consultancy's, Oxford Economics relied on a forecasting technique based on historic trends, rather than econometric regression analysis seeking to correlate historic growth in air cargo with changes in external/exogenous variables such as GDP, international trade etc. that might be driving the freight growth. Boeing and Airbus base their long term forecasts on GDP changes. The Oxford Economics' approach is consistent with it either not being confident in any relationships that exist, or simply not finding any explanation for the stagnation of air freight. Certainly, the forecasts produced have an exceptionally large range between low and upper bounds, which indicate the difficulty of forecasting cargo growth with confidence.

We have used the mid-point of these forecasts to drive our cascade model of how traffic might be distributed across the London area airports as and when airport capacity becomes constrained. We have estimated available capacity for cargo based on belly hold capacity generated on passenger services and on dedicated freighter flights.

Capacity

We have considered only belly-hold capacity Heathrow and Gatwick. At Heathrow with a significant number of wide-bodied aircraft (35%), we estimate the average belly-hold freight capacity to be 7 tonnes per ATM at LHR (2015), significantly higher than the actual freight per ATM of 3 tonnes. In an environment of freight growth, we have assumed this figure would increase at 1% per annum, reaching 4.3 tonnes per ATM in 2050, a load factor of 61%.

Currently, the majority of flights (85%) at Gatwick are narrow-bodied aircraft to short haul destinations, and likely to carry minimal volumes of freight. We estimate Gatwick's belly-hold capacity to be two tonnes per ATM. In 2015, actual belly-hold loads averaged less than 0.3 tonnes per ATM. We have assumed that this increases at 1.5% per annum, and reaches just over 0.3 tonnes per ATM in 2050, reaching a load factor of 15%.

We have assumed that the number of dedicated freighter flights remains at the average activity of the last five years at Heathrow and Luton. However, at Stansted permitted freighter movements may approach the statutory cap of 20,500 per annum. We have not included freighter movements at any of the other London airports. As the capacity per ATM on freighters at both Heathrow and Stansted was significantly above the loads actually carried, we have assumed that loads on freighters at these airports would grow by 1.5% per annum if UK freight market was growing at the forecast rate noted above. These assumptions take average loads on freighters to 55 tonnes and 53 tonnes respectively in 2050, still materially lower than the available capacity. We have assumed that the average load on freighters at Luton continues at 2015 levels.

Airport	Capacity Type	2011	2012	2013	2014	2015	Capacity 2015
Heathrow	Belly Hold load (tonnes)	3.0	3.0	2.9	3.0	3.0	7
	Freighter ATMs	2,456	2,380	2,365	2,084	2,388	2,388
	Freighter load (tonnes)	31.3	30.0	29.9	32.8	32.9	83
Gatwick	Belly Hold load (tonnes)	0.4	0.4	0.4	0.3	0.3	0.3
Stansted	Freighter ATMs	9,359	9,602	9,788	9,340	9,741	20,500
	Freighter load (tonnes)	20.3	21.3	21.2	21.7	21.0*	80*
Luton	Freighter ATMs	1,717	1,810	1,716	1,520	1,701	1,693
	Freighter load (tonnes)	15.6	15.9	16.3	15.1	15.8	15.8

* The average load in international freighter ATMs in 2015 was 31.7 tonnes per ATM, and the capacity on these movements 80.3 tonnes. We have used this as our forecasting base since most freight traffic is international.



Demand Allocation

These assumptions indicate that all forecast freight demand can be accommodated in all scenarios up to 2045. It is only in this year that some demand remains unaccommodated in two of the scenarios, although by 2050 there is unaccommodated demand in all scenarios.

Year	Scenario						
	LHR R3	LGW R2	Both	Neither			
2020	0	0	0	0			
2025	0	0	0	0			
2030	0	0	0	0			
2035	0	0	0	0			
2040	0	0	0	0			
2045	0	35	0	123			
2050	173	178	62	278			

Unaccommodated Demand (Tonnes x 1,000) by Scenario and Year

There is strong anecdotal evidence that a material proportion, probably around 20%, of air freight flying to and from the UK actually originates or is destined for continental Europe and is trucked across the channel. We have assumed that 20% of unaccommodated demand is lost to the UK air freight industry and flies from continental European airports. For the purposes of our assessment and in recognition of RiverOak's stated intention to develop Manston as a freight airport, we have assumed that half of the remaining unaccommodated demand is flown via Manston, with the other half going to other UK regional airports, potentially led by East Midlands and Manchester.



7. Financial Analysis

7.1. Introduction

In this section, we present the findings of our financial analysis based on the passenger and cargo forecasts set out in the earlier sections following an assumed re-opening of Manston Airport. The principles of the financial model and underlying assumptions are explained, followed by the outputs of the model for the Heathrow Third Runway scenario as it is the recommendation of the Davies Commission to Government. Finally, we present summary results of the other scenarios. A more comprehensive description of the outputs for the other scenarios is given in Appendix C.

7.2. Model Description and Input Assumptions

7.2.1. Financial Model

AviaSolutions has developed a model to assess the financial viability of a re-opened Manston Airport. This model assesses the financial performance of the airport based on various assumptions for four London area capacity scenarios which result in different demand scenarios for Manston. The assumptions have been developed in a number of different ways and draw on a wide range of sources including; analysis of the wider aviation industry, published financial accounts of the companies responsible for Manston Airport, benchmarking of comparable airports, information from our stakeholder interviews and our independent judgment based on knowledge and expertise within the aviation industry.

7.2.2. Brief Overview of Model

The model simulates the financial performance of the airport under different scenarios. This performance is measured through simplified financial statements including a Profit and Loss Statement (P&L), Cash Flow Statement and Balance Sheet. It should be noted that these are simplified statements used to illustrate performance and have not been produced to GAAP standards. The financial statements are modelled over a period from FY2017 to FY2050, on the assumption that the airport is reinstated on the site in FY2018. The Financial Year is assumed to correspond to the calendar year. This time period is typical of that used to evaluate long term infrastructure assets such as an airport, and the specific dates correspond with the period of the passenger forecasts used by the Davies Commission.

7.2.3. Approach to Assumptions

Throughout the research AviaSolutions has consistently taken a positive outlook with regards to the underlying demand assumptions. Specifically, this means that we have opted for the upper bounds of traffic, the upper bounds of unit operating revenue, the lower bands of unit operating costs, and minimal asset costs and capital investment requirements.

We therefore conclude that the assumptions and analysis that follow present the prospects of Manston airport in a very favourable context. We would consider these outputs to represent a 'High Case' and believe they present the airport in a situation where there is a very limited prospect of additional revenue or lower cost structures.

7.2.4. General Assumptions

<u>Revenue</u>

Airports generate revenue from two primary sources: from the charges levied on airlines for using their facilities (referred to as Aeronautical Revenue), and from more discretionary activities including retail, car parking and property (referred to as Non-aeronautical or Commercial Revenue). Manston Airport historically provided ground handling services to its customer airlines, and revenue from these activities is included in Aeronautical Revenues. Previously Manston Airport supplied fuel to some airlines, and our model includes this as a separate revenue line (as a net revenue so that the cost of the fuel does not need to be considered).



Revenue Assumptions within AviaSolutions Model

Revenue						
Aeronautical Revenue per Passenger	£7.00					
Revenue per Tonne of Freight	£50.00					
Commercial Revenue per Passenger	£5.00					
Fuel Revenue per WLU	£0.93					

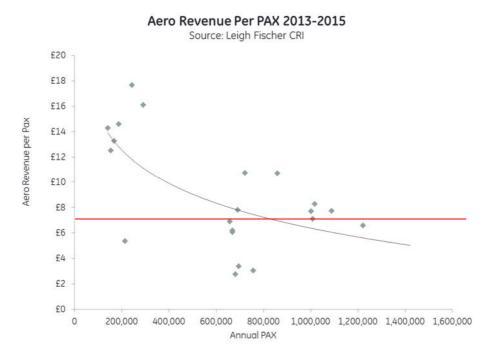
Aeronautical Revenue per Passenger

This revenue includes all airline related fees, including landing charges, passenger charges, and aircraft parking charges. However, it excludes Air Passenger Duty (APD), which is collected by the airline but passed on directly to the UK HMRC. It is normal industry practice, however, and for LCCs in particular to agree a fixed fee per passenger covering the entire range of airport operations (excluding any property rental).

Our experience is that the fees generated by the airport are greatly affected by the type of airline operating at the airport and the level of throughput achieved by the airline. Ryanair's airport charges, across its entire European network in 2015, amounted to \notin 7.80 per total passenger (\notin 15.60 per departing passenger) and during our stakeholder interview the airline indicated it would need to secure a highly competitive airport charge to base aircraft at Manston. The Ryanair average airport charge of \notin 7.80 will include many capital city airports where the airline is very likely to be paying significantly above this average.

We also considered the average aeronautical revenue per passenger of airports that operate with a large share of LCC traffic, as would be expected at a re-opened Manston Airport. In the most recently published accounts (2015) Luton and Bristol airports reported aeronautical revenues of £5.66 and £4.24 per total passenger (£11.32 and £8.48 per departing passenger) respectively.

We have also assessed the aeronautical revenue per passenger achieved across a large sample of similar sized airports in the UK.



Based on these comparisons, we have concluded that a reasonable aeronautical revenue assumption for Manston Airport would be ± 3.50 per total passenger (± 7 per departing passenger) for LCC traffic, and ± 7.00 per total passenger (± 14 per departing passenger) overflowing from the London area.



Revenue per Tonne of Freight

The published accounts of Kent Airport Limited from 2013 identified revenues generated by freight activities. These revenues will reflect the landing charges from freighter movements, the use of the freight warehouses and the handling services provided to the airline. We have confirmed through an independent source that the historic revenue per tonne for freight achieved at Manston is consistent with market rates generally in the UK.

Commercial Aeronautical Revenue

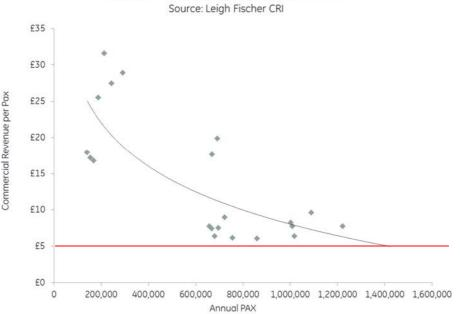
Commercial revenue is generated from passenger-facing services at the airport. One of the main sources of revenue are the airport concessions to operators of the retail shops (including duty free), food and beverage (F&B) outlets, car rental and currency exchange services. The operator will typically pay a percentage of turnover to the airport. Car parking is another source of revenue, with some airports managing operations in-house, whilst others out-source to specialist operators, such as APCOA or NCP.

Property revenue at Manston was £110,000 in 2014, and we have assumed that at a re-opened Manston Airport arrangements would continue on a similar basis.

We have built-up an estimate of potential commercial revenue per passenger by considering typical passenger spending and concession rates (turnover rent) that could be expected at a relatively small airport such as Manston.

In aggregate we have assumed that Manston could generate around £5.00 per total passenger (£10 per departing passenger).

We have also compared the unit commercial revenues generated at a number of smaller UK regional airports. It may be seen that there are a number of airports with low passenger throughputs which record high levels of commercial revenue per passenger. This is almost certainly caused by dividing a relative fixed rental income by a small number of passengers leading to an artificial inflation of the commercial revenue when measured on a per passenger basis.



Commercial Revenue Per PAX 2013-2015

We therefore conclude that a reasonable initial assumption for commercial revenue per passenger across all non-aeronautical activities is £5.00.



We have also considered the forecast expansion of the terminal to provide the necessary passenger capacity in later years under some scenarios. The terminal expansion would be expected to improve the retail and F&B offer and is assumed to contribute increased commercial revenue by £2 per passenger.

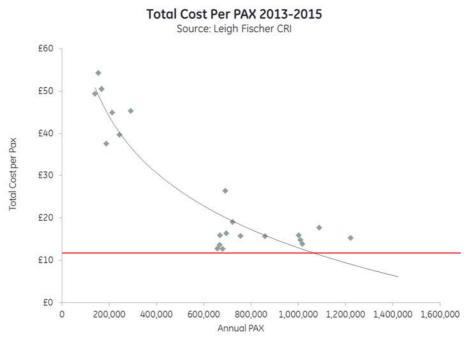
Aviation Fuel

The forecast for aviation fuel revenue is based on the net revenue after cost of fuel has been subtracted. The revenue is effectively the margin payable to the airport for fuel flowage. The margin has been estimated based on industry experience ranging from 3.5% - 7.5%. We have assumed Manston is able to achieve a margin of 5.5% and applied this to the total fuel revenue published in Kent Airport Limited's accounts (2014) to identify the fuel revenue per passenger or tonne of freight.

Total Operating Costs

Airports with very low throughput have a high cost of operation per passenger: the fixed cost of airport operations can only be distributed across a low volume. Within a limited range, the marginal operating cost of an additional passenger is zero, but the marginal revenue of an additional passenger will be close to the average revenue per passenger.

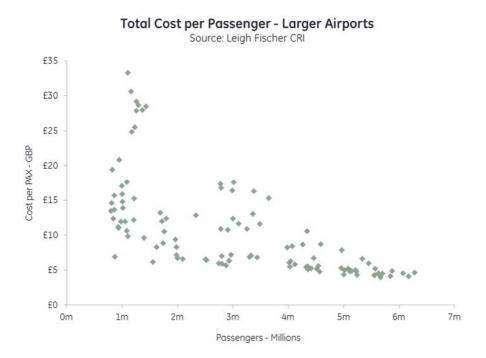
This financial characteristic is common to capital intensive infrastructure assets. The chart below illustrates the relationship between volume and unit operating costs (per passenger) at a sample of small UK regional airports.



To reflect the expected evolution of the airport's operating costs over the forecast period we have assumed a fixed total operating cost of £7 million when annual passenger throughput is below 0.5 million. As passenger volume increases beyond 0.5 million we assume that the total operating cost per passenger will decline on a linear basis to reach £12 per passenger at around 1.0 million passengers. This would position Manston Airport amongst the best in class cost per passenger within its UK peer group.

It is reasonable to assume that unit operating costs will continue to decline with further increases in throughput leading to additional economies of scale, as illustrated below. We have linked unit costs to annual passenger throughput such that when annual throughput reaches 6.5 million passengers the unit cost would be \pm 5.00.





Costs specifically associated with freight have been estimated at circa 60% of freight revenue based on the historic performance at Manston.

Overheads

Overheads have been obtained from the published accounts of Kent Airport Limited (2014) and exclude any restructuring costs. In a standard business plan these would often be linked with elasticity to revenue growth. However, as growth would come from a very low base AviaSolutions' view was this would have introduced too many additional costs into the business. Therefore, we estimated that these costs grew at a rate of 0.1x Work Load Units.

Other Assumptions

We have made several assumptions about the initial equity and purchase price of the airport. These assumptions have come from our stakeholder interviews and other research. They are for illustrative purposes only and may differ significantly from any actual investment.

Our estimate of the site purchase price is derived from the recognised value of the airport in Kent Facilities Limited's 2014 published accounts (\pounds 7 million) inflated by circa 50%. It is believed that this could be considered a conservative valuation of the site, dependent on the designation of the land at the time of acquisition. The current owners (Stone Hill Park) are seeking planning permission for up to 2,500 dwellings, should this permission be granted, we would assume the land to be valued far in excess of \pounds 10m.

We have developed our own estimate of the costs of re-establishing the site as an operational airport based on our industry experience and a site visit. The estimate includes the necessary work to return the airport to a serviceable condition that would satisfy the CAA and facilitate the handling of up to about 2 million passengers annually. We have excluded any advisory or legal fees associated with the Development Consent Order, though these may be considerable.

Cash Flow & Balance She	et
Initial Capital Injection	50,000,000
Airport Site Purchase Cost	10,000,000
Airport Site Development Costs	27,000,000
Debt Interest Rate P.A	3.0%
Straight Line Depreciation Years	60
Effective Tax Rate on Net Income	20%
Dividend Payment % of Profit / Cash	0%



We have also assumed that the investment in Manston is funded solely by equity with no debt facility. This is in part to reduce the assumed cash outflow in the early years of operations, but also because we believe that debt-financing would be difficult to secure and relatively expensive.

Additional Capital Expenditure (CAPEX)

Additional capital expenditure is assumed to be required at the point when the airport reaches 2.0 million passengers per annum and is forecast to remain at this level or above. Where the airport is growing rapidly (notably in the 'No Runway' scenario), the additional capacity investment is in two £50 million stages. Where the airport is expected to grow more slowly, additional capacity investment is assumed in a single £30 million stage.

Financial Statements

Taking the combined effect of the financial assumptions and the demand scenarios we have developed a number of illustrative financial statements. These include:

Profit and Loss:

- Operating Statistics
- Revenue Lines
- Direct Cost Lines
- Gross Income
- Overheads
- EBITDA (Earnings Before Interest, Tax, Depreciation and Amortisation)
- EBITDA Margin (EBITDA as a percentage of revenue)
- EBIT (Earnings Before Interest and Tax)
- Net Income (EBIT less Interest and Tax))

Cash Flow Statements:

- Opening Cash Balance
- Net cash flow from Operating activity
- Net cash flow from Investing activity
- Net cash flow from Financing activity
- Closing Cash Balance

Balance Sheet:

- Total Assets
- Long Term Liabilities
- Owner Equity
 - o Retained Earnings (which in part determines the ability to dividends to equity investors)
 - Share Capital



7.3. Outputs for LHR Third Runway Scenario

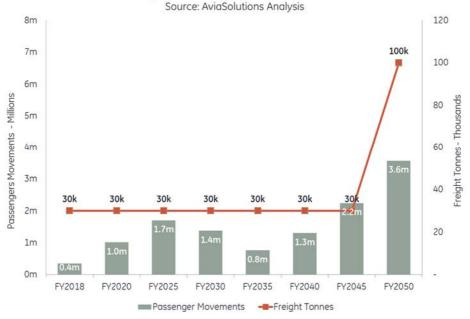
In the following paragraphs we explore the financial viability of Manston Airport based upon there being a third runway at Heathrow. This is the option which was recommended by the Davies Commission and therefore may be presumed to be the most likely outcome. However, the likelihood is that a runway at Heathrow would take longer to commission than one at Gatwick so consequently, Manston may have an initial boost to traffic before falling back and then growing again. This scenario takes spill from the London system in addition to a base level of activity generated from the presumed small LCC operation and freighters. This scenario is more favourable for Manston Airport than a development at Gatwick, and is perhaps the most likely.

7.3.1. Volume Profile

Passenger numbers are forecast to grow to nearly 2.5 million by 2029, the year before the assumed opening of the third runway at Heathrow Airport, but immediately fall back from 2030 and decline to a low of 0.5 million in 2033. From this low point, traffic volume grows as a result of the resumption of overflow, reaching 3.5 million passengers in 2050. Overall growth between FY2018 and FY2050 averages 10% annually.

Freight is not forecast to grow beyond the 30,000 tonnes of the core freighter operations until FY2040, but at that point, freight is assumed to spill from the London Area taking it to some 100,000 tonnes by FY2050.

	FY2018	FY2020	FY2025	FY2030	FY2035	FY2040	FY2045	FY2050
Passenger Movements	350k	1,010k	1,700k	1,370k	760k	1,300k	2,240k	3,570k
Freight Tonnes	30k	100k						
Total ATMs	1,100	2,900	6,400	9,600	5,300	9,200	15,800	28,000

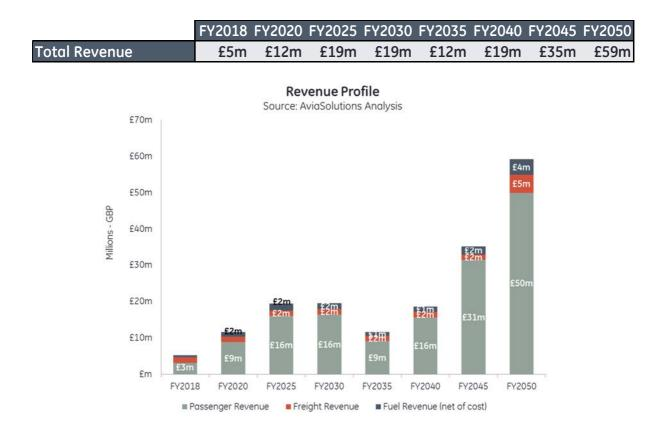




7.3.2. Revenue Profile

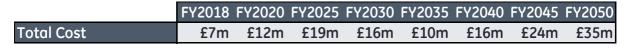
Airport revenue is forecast to grow at CAGR 12% between FY2018 and FY2030, driving revenues to about £20m by FY2030, and at CAGR 8% between FY2018 and FY2050 to reach total annual revenues of around 0m by FY2050.





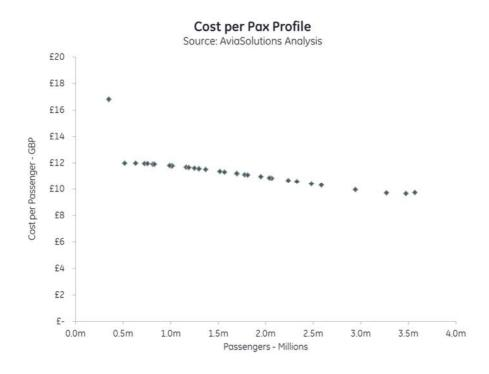
7.3.3. Cost Profile

Total Costs are forecast to grow at 8% per annum on average between FY2018 and FY2030, resulting in total costs of about £15m by FY2030, and at 5% per annum between FY2018 and FY2050 to produce total annual costs of £35m by FY2050.









7.3.4. EBITDA Profile

EBITDA is initially forecast to be negative, indicating that the airport would be loss making in the early years at an operational level. It first returns an operating profit in FY2030, generating £9m of operating income and an EBITDA margin of 16%. As the third Heathrow runway comes on-stream, EBITDA at Manston would stagnate due to the lack of available volumes. The EBITDA margin in the long term is forecast to reach 41%, with an EBITDA of £24m in FY2050. This level of EBITDA is significantly below that which we would typically expect for an airport to be attractive to the investment community.

	FY2018	FY2020	FY2025	FY2030	FY2035	FY2040	FY2045	FY2050
EBITDA	-£2m	£m	£m	£3m	£2m	£3m	£11m	£24m
EBITDA Margin	-32%	0%	0%	16%	17%	16%	31%	41%



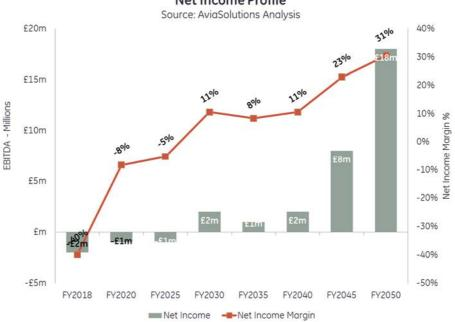
EBITDA Profile



7.3.5. Net Income Profile

Net income, the profit after deductions, is forecast to be negative until FY2025. The first positive results are generated around FY2030 when the airport is expected to generate net income of \pounds 2m. The income stream remains constant for the following 15 years before increasing as capacity becomes constrained once more in the London system. It reaches £18m in FY2050.

	FY2018	FY2020	FY2025	FY2030	FY2035	FY2040	FY2045	FY2050
Net Income	-£2m	-£1m	-£1m	£2m	£1m	£2m	£8m	£18m
Net Income Margin	-40%	-8%	-5%	11%	8%	11%	23%	31%

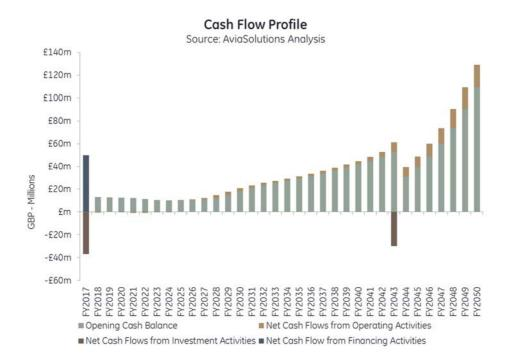


Net Income Profile

7.3.6. Cash Flow

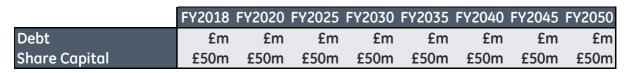
The airport is forecast to develop its cash position with limited additional capital requirements until FY2042 when there would be a requirement to expand the terminal. We have assumed that although demand would exceed terminal capacity in the late 2020s, new terminal capacity would not be provided in anticipation of the loss of traffic following the commissioning of the third runway on 2030. The position shown below excludes any dividend payments that the owner may wish to extract from the asset: such payments would reduce its cash position.

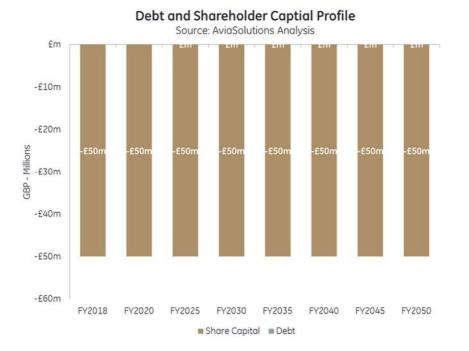




7.3.7. Debt and Shareholder Capital

Whilst the exact nature and mixture of debt and shareholder capital would be subject to complex financial optimisation, we have illustrated below a simple capital structure used in the analysis to illustrate the need for additional capital throughout the period. To maintain the business no further financing would be required. Whilst the business does not generate significant revenues or income, there is little requirement for significant CAPEX investments, thereby eliminating the requirements for additional financing



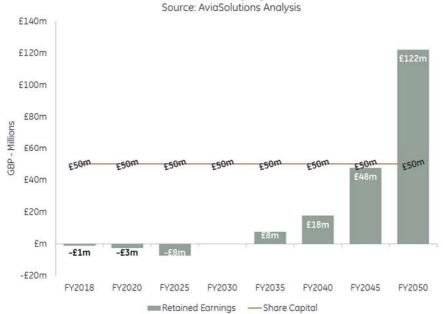




7.3.8. Shareholder Equity

Considering the effects of earnings on shareholder equity, the business does not post positive retained earnings until nearly FY2035. This in effect limits the business's ability to pay dividends to shareholders until this point at the earliest.

	FY2018	FY2020	FY2025	FY2030	FY2035	FY2040	FY2045	FY2050
Retained Earnings	-£1m	-£3m	-£8m	£m	£8m	£18m	£48m	£122m
Share Capital	£50m							



Shareholder Equity Profile

7.3.9. Conclusion

The asset would require significant long term investment but would only generate a marginal return on the capital invested. These returns are also predicated on a large number of external variables over which the owner of Manston Airport has limited influence. It is AviaSolutions' view that based on this scenario there is no viable long term prospect of an economically viable airport being established at Manston. It should also be noted that the scenario outlined above excludes any return to the investor, and we have therefore effectively weighted the cost of equity at zero in our model. Investors will always be seeking to maximise the return on their investment in a manner appropriate to the risk they bear in the asset. Given the risks involved with Manston, it would be right to consider that any investor would be seeking the potential for above average returns, which, according to the analyses, may not materialise.

7.3.10. Non-Technical Summary

AviaSolutions' analysis indicates that the airport, operating as a standalone trading entity and in the scenario where a third runway is built at Heathrow, is unlikely to be a financially viable proposition. Airport operations are not anticipated to generate material profit until FY2040.

This is due to the relatively low level of revenue that can be generated and the high level of fixed costs required to operate the airport. This in turn means that the airport would not be able to distribute profits to investors in the airport for many years.

Generally, investors seek to achieve a return on their capital with an expected return commensurate with the risk of the investment. As the risks of investing in Manston are significant there would need to be reasonable prospects of a high return, which does not appear likely based on our analysis.



7.4. Summary of Other Scenarios

We have presented in this main body of text the scenario deemed most likely to occur e.g. LHR3. This is the current recommendation of the Davies Commission and therefore, at the time of writing, believed to be the Government's current preferred option. Details of the three other capacity development scenarios are given in Appendix C.

7.5. Comparison of Scenarios

We compare some key aspects of the four scenarios below.

Measure	LHR R3	LGW R2	Both	Neither
First year retained earnings positive	2031	2032	N/A	2029
Retained Earnings at 2050	£122m	109m	-£20m	£516m
Refinancing				
When?	None	None	None	2028, 2029
Why?	n/a	n/a	n/a	Capex
How much?	n/a	n/a	n/a	£40m
EBITDA Margin				
Year first greater than 50%	n/a	n/a	n/a	2043
or in 2050	41%	40%	34%	60%
Probability	40%	40%	10%	10%



8. Conclusions

8.1. Introduction

In this chapter we draw together the conclusions of our research and analysis to form our conclusions, specifically to opine on whether there is a realistic prospect of a financially viable airport operating on the Manston Site.

8.2. Summary

It is AviaSolutions view that having considered the stakeholder interviews and independent research and analysis into historic accounts and 'reasonable' adjustments for one-off costs that there is little prospect of a financially viable airport on the site.

The only circumstances in which we believe the airport may be viable is that in which no new runway were developed in the South East of England. However, this scenario presents extreme risk to the investor, as a decision to increase runway capacity at those not physically constrained (e.g. legally constrained LHR and STN) could be made at any time, or a new runway may be authorised at any time in the future.

8.3. Stakeholder Interviews

Our stakeholder interviews were split between those focused upon passenger development and those focused upon freight development. The range of interviews provided an understanding from the industry as to their position on the airport.

Our passenger service interviews suggested that overall there is little interest in serving the airport, in particular from airlines that had previously served the airport such as Flybe. There was some limited interest from airlines such as Ryanair and KLM, who would consider the airport as part of their standard UK market review, however they were not actively seeking to serve the airport. It is our view that we must consider this in light of its context; for an airline that bears no risk in an airport's reinstatement and for whom its reinstatement may present upside risk, it would be illogical to rule out the possibility of serving it. Overall, our interviews suggested there was very limited interest in the airport for passenger services thus suggesting a long term viable passenger service may be difficult to sustain.

Our freight interviews indicated that the demand to use the airport for freight was very limited. This, in large parts, is due to two factors; the infrastructure investments that have already been made by the industry around Heathrow and Stansted, and the geographical location of the airport. Infrastructure, and the associated knowledge, skill and supporting industry at airports such as Heathrow and Stansted, as well as the major European hubs such as Frankfurt, and Paris, would be almost impossible for Manston to replicate. The geographic location of the airport, tucked into the corner of the UK, cannot compete with airports such as East Midlands for Integrator services that are sold as fast delivery, due to the increases in surface transportation times. The interviews did however indicate that charter services and ad-hoc freighter flights would certainly return, providing some revenue income for the airport. In summary, we conclude that freight would return to the airport in limited quantities, not dissimilar to the tonnage previously processed at the airport.

8.4. Simulations

AviaSolutions' models provided simulations of the financial performance of an airport on the site under different demand scenarios. These scenarios were developed with a positive view of the potential demand profile, unit revenue and unit cost and investment costs. Two simulations (LHR3 and LGW3) suggested that the airport was unlikely to generate profits at an operational level (EBITDA) until circa FY2025, and that these profits would remain muted through until FY2040. The EBITDA profile suggests that, based on recent industry exit multiples, it would not be possible to recover the initial equity through a sales process as this point. Furthermore, these scenarios suggest that retained earnings would not turn positive for 15 to 20 years, thus limiting the ability of an investor to recover their costs of equity. In summation, these scenarios present very large risks with small returns over a long time horizon.



Our 'Both' runway scenario, naturally, provides an even less favourable result for Manston airport. If this runway scenario were to materialise there would be no prospect of Manston operating on a sustainable basis.

Our 'No Runway' scenario presents some opportunity for the airport. As demand through the London System increases and capacity remains muted, this demand will be spill to alternative airports. Manston, located within reasonable distance to London could be an airport to benefit from this spill, along with airports such as Southampton and Birmingham who are well connected by train to London. In our simulation, this scenario generated sufficient operational income (EBITDA) to support itself, and only required additional financing to expand. However, we must caution that this scenario is balanced in a careful equilibrium, should this be disturbed through the introduction of additional capacity via a new runway or loosening of regulation, the prospects of Manston could be severely diminished.



9. Appendix A: Stakeholder Interviews

Throughout the study, AviaSolutions spoke to many companies and individuals to gather their feedback. Given that these companies operate in a competitive commercial environment, it is not unsurprising that many of those spoke on the condition of anonymity. This is not unusual, particularly given the particular sensitivities around the project. In the following section detailing our interviews, and summarising the comments made, any company or individual that spoke on the basis of anonymity has been identified by only their sector and seniority.

AviaSolutions spoke to the follow stakeholders and / or their representatives:

- Discovery Park / Stone Hill Park
- RiverOak Investment Corporation
- Ryanair Ltd
- Flybe
- KLM
- Mr. Stanley G. Wraight
- Sir Roger Gale MP

Anonymous Sources

- Major European LCC
- Freighter Operator at Stansted
- Air Cargo Charter Broker UK
- Ex-Director of Network Planning Major European LCC
- Manager, Flight Operations, Major UK Carrier
- Ex-Senior Executive DHL

Disclaimer: The following Stakeholder Interview notes are representative of the views and opinions of the stakeholders only and not that of AviaSolutions. The notes represent, in AviaSolutions view, an accurate account of the interview but are not a verbatim account of our interview.

Mr. Paul Barber, Managing Director, Discovery Park

Mr. Paul Barber is the Managing Director or Discovery Park, and represents the current owners of the airport site.

- Mr. Barber outlined the ownership structure of the airport site. The airport is owned by Lothian Shelf 718 which is ultimately owned by Chris Musgrave, Trevor Cartner and Ann Gloag.
- Paul Barber is Managing Director and responsible for the day-to-day running of Discovery Park which is the *de facto* administrator of the site.
- The current owners, Mr. Cartner and Mr. Musgrave, are specialists in the redevelopment of the brownfield sites; they have redeveloped Discovery Park and a second site in the north of England.
- Mr. Barber gave a frank view as to the difficulties PricewaterhouseCoopers had when attempting to dispose of the site. After two years the only offer made on the site was from Ann Gloag for £1. Thus, in the view of the current owners, demonstrating the lack of financial interest in the site as an airport.
- During the period of ownership by both Manston Skyport, and under Lothian Shelf 718, Mr. Alistair Welch was heavily involved in the airport. Whilst under Manston Skyport, Mr Welch was chairman of the airport. Later in his career Mr. Welch became Managing Director of Southend Airport and was responsible for introducing EasyJet to Southend.
- Throughout the period of ownership whilst the airport was open Mr. Welch made high-level contact
 with every reputable airline and not a single airline was interested in operating from Manston, even
 with aeronautical charges at zero. The only airline that even considered operations was Ryanair, but
 the option was declined within 48 hours.
- Whilst the airport was open for operations freight was the main source of income. This freight was
 predominantly import driven from Africa. Whilst the site was able to offer quick access from aircraft to
 road there was little value-add to clients.



- Thanet Parkway Railway Station will add little value. It is not certain if or when it will be operational, and costs appear to be overrunning already. There is a funding gap and it does not improve journey time to London by more than 10-12 minutes.
- Due to the lack of airlines operating from the airport, Mr. Barber stated that the airport losses were running at close to £5.0m per annum.
- Mr. Cartner and Mr. Musgrave bought into the airport site after the airport had closed. They had no stake in the business whilst it ran as an airport. The business men approached Ms. Gloag given their proximity to the airport and specialisms in the development of brown field sites.
- Stone Hill Park Ltd was formed with Ms. Gloag, Mr. Cartner and Mr. Musgrave. The company believe
 that Thanet District Council require an additional 15,600 homes. The development will offer around
 2,500 of these homes, mixed between starter homes up to five bed executive homes. The planning
 application includes a provision for social infrastructure such as schools.
- At present there are some small costs associated with the site, but these are mainly the single employee and the security of the site, and utilities. The current owners are not fundamentally against the concept of an airport being run, however they see no credible business plan to evidence its possibility, nor do they believe it is best economical use of the site.
- When pressed on RiverOak's desire to reopen the airport, Discovery Park "don't know where RiverOak are coming from stating an airport is viable". Discovery Park has not had sight of any business plan from RiverOak and RiverOak have not made any credible offers for the site.

RiverOak Investment

AviaSolutions met with RiverOak Investment and its representatives:

- Mr. Tony Freudmann
 - Ms. Sally Dixon
 - Mr. Richard Connelly
 - Ms. Angela Schembri
- RiverOak Investment (RiverOak) became interested in Manson airport due to a previous project in the U.S.A. A RiverOak Partner (Nial Oldman) had organised a bond for a U.S airport that was freight driven and found excellent returns on the investment, thus sought an investment of similar characteristics.
- With regards to the asses itself, RiverOak believes the airport is geographically well positioned to capture freight, being in the South East and near the Channel Tunnel. It acknowledges that considerable investment will be required to return the airport to an operational state. However, they are confident through their initial plans that this is feasible and the asset can quickly be returned to a state in which is can handle in excess of 10,000 freighter movements per annum.
- The total investment that RiverOak would seek to make is in the region of £300m over the course of a 12 year period. This would ensure the airport site delivers a high level product and service. Further to this investment, the group would need to sink costs in the DCO process, the DCO purchase cost (circa. £4m in RiverOak's view) and finally in compensation to the current owners (although RiverOak have a value in mind, they are unable to disclose). RiverOak believe the minimum investment needed to bring the airport back to viability is circa £20m, excluding DPO, site purchase and compensation.
- The driving force behind the business plan is air freight and is the vital link to secure a NSIP designation.
- The absence of a national freight strategy is an opportunity which RiverOak seek to influence and develop.
- When probed as to the previous failures at the airport, the RiverOak team held strong views as to the causes of this, and what could be done to overcome this situation in the future. The team had strong views that whilst the airport offered excellent service, the previous owners had done nothing to exploit the asset, or its niches, or to improve its market position. In particular, the team felt strongly that the airport had not made any efforts to promote the airport to Freight Forwarders.
- It is RiverOak's understanding that the airport should be heavily involved in the sale of capacity on board freighters. They believe the previous owners were satisfied to allow freighters to depart with unutilised capacity, and this is an area they would seek to address as owners. (Note, AviaSolutions understand this to be an irregular market position to take and pressed to clarify this point during our interview).
- RiverOak have also considered the geographic location of Manston airport and how it feeds into the ATC systems. They believe Manston is ideally located for aircraft to plug in and out of the national ATC



network. Furthermore, they would expect to receive an EASA license and have had discussions with the CAA to understand the processes required to re-license the airport.

Further to passenger and freight traffic, RiverOak believe the airport would offer additional services as
a diversionary airport within the UK system. There may also be revenue streams from permitting the
airport to be used for training purposes.

Traffic

The team talked to AviaSolutions briefly on their Traffic forecast, this area of the business plan has been developed by Ms. Sally Dixon.

- Initially, Ms. Dixon began by reviewing the currently available literature. York Aviation's report of January 2015 suggested that due to capacity constraints 2.1m tonnes of freight will be lost from the London system if no runway is built. RiverOak estimate that this is the equivalent to 100,000 truck movements across the Channel, should this freight all be lost to Europe.
- With regards to capacity type, RiverOak stated that capacity is 70/30 split in the UK with only 30% of capacity offered on Maindeck-freighter services. In Europe, it is stated that this is much closer to 60/40. It is RiverOak's belief that this is caused through a lack of slot availability for freighters in the UK, thus the demand is being constrained.
- The business plan forecast that Manston would achieve 10,000 freighter ATMs in the fifth year of service, these ATMs would be predominantly wide-body aircraft. This level of freighter movement is supported, in RiverOak's view by the wider industry.
- The airport would also seek to develop a passenger business and seek volume from several sources. RiverOak believe that KLM would be keen to return to the airport (despite low load factors). They also state that they are in advance discussions with Ryanair over the potential to base two to three aircraft at the airport. RiverOak are also in preliminary discussions with EasyJet. Finally they believe there is a potential to develop Charter traffic, in particular with the cruise markets and Dover port.
- Taking all these considerations together RiverOak state that they would 2m passengers per annum in the second year of operations.

Ms. Kate Sherry, Deputy Director of Route Development, Ryanair

- Ryanair have recently discussed with RiverOak potential future operations at Manston airport. These
 conversations have been on the same basis as Ryanair is open to discussions with any airport wishing
 to obtain services from the airline.
- Previous to these discussions, Ryanair held talks with the owners of Manston airport prior to its closure. These talks were halted when the airport closed and therefore not concluded.
- If Manston were to become an operational airport once again, it is not a foregone conclusion that Ryanair would serve the airport. The airline would look to base any decision on a multitude of factors, including the size and depth of the catchment area and also the commercial terms proposed. Securing a low cost base to the airline is a core aspect of the analysis; this includes the handling and airport charges, effects of APD, operating economics of the route, and in the case of the UK, FX rates to Euros.
- When considering the Catchment delivered from population size Ryanair would look to the airport to sell the benefits of their specific catchment. It is difficult to comment at present on the quality of the Catchment.
- When considering the effects of the London System, Ryanair are not currently concerned with spillage from the London System to periphery airports. The airline is comfortable that there is room for expansion at Stanstead.
- If Ryanair were to serve the airport, the depth of the network would permit the airline to serve it without necessarily basing aircraft at Manston. However, it is possible in the future that the airline could choose to base a single aircraft at the station.
- Once a decision to operate had been reached, generally a lead time is permitted to allow the sales and marketing processes to embed. This also ensures the airline can plan its schedule appropriately, working approximately six to nine months in advance.
- As has been recently stated in the media, BREXIT remains a concern for Ryanair and any effects of the UK's exit from Europe would be factored in to a decision to operate.
- In summary, Ryanair are constantly reviewing their network and remain open to approaches from any airport. If the airport became operational, the airline would review its potential and fit within the wider airline network in due course, and is available to discuss terms with the owners at any time.



Mr. Martin Pearce, Flybe

- Europe's largest regional airline, Flybe, operated several routes from Manston in the years' preceding its closure. The airline did not base aircraft at Manston. In their experience the service offered was excellent with no issues arising from handling or passenger services. The passengers traffic was were mainly leisure and VFR, with very few business passengers.
- Mainly outbound e.g. Manston to the destination, very little in terms of other end originating
- These routes closed predominantly due to poor load factors, there was insufficient demand for the service from the local catchment area and very little demand for inbound traffic to Manston. Furthermore, the yield profile of the traffic did not meet with the airlines expectations.
- In normal circumstances the airline would permit a two to three year ramp up period following a route opening, however given the operating conditions the airline ceased operations within 12 months.
- The reasons the route performed below expectations are varied, but these are believed to have been
 exacerbated by the relatively small local catchment, less favourable average economic development
 and poor public transport infrastructure links to London.
- The airlines have reservations as to whether the airport could serve the South East catchment, and do
 not believe that the airport could realistically serve spilled traffic from the London system.
- It is unlikely that, even if Manston should reopen, the airline would choose to serve the airport.

Major European LCC

- Manston is not an airport the airline is considering. The company focuses on core catchment areas with less than 60 minute travel to the airport, and at most 90 minutes.
- Manston has a weak demand and the local catchment area is not overtly wealthy.
- Alternative airports offer better options, Southend and Stansted tap the London catchment area and can be really cost-effective airports
- Manston would have to tap into Gatwick's catchment and price would need to be very low (no more than a few pounds per passenger.
- The airport is probably not for the LCC in question. If there was no runway capacity available in the South East, the LCC would opt for a larger aircraft type before selecting Manston and would probably consider alternatives such as Southampton and Bournemouth first.
- Other carriers without a footing in Gatwick might consider Manston, as might freighters.

Ex-Director of Network Route Development for Major European LCC

- Following the BREXIT vote many airlines will be considering their approach to the UK. During a period of uncertainty it will be difficult for Manston to convince carriers to open routes to the airport.
- LCC's would look to secure deals with minimal aeronautical charges. Without an extremely competitive
 rate there is no possibility an LCC would locate services at an airport. In some cases, LCC's have walked
 away from airports offering negative aero-charge deals due to poor volumes.

Manager, Flight Operations, Major UK Carrier

- The individual plays a key role in the Flight Operations team at a major UK carrier.
- It is the individual's view that Manston does not offer any safety or resilience benefits of a material nature to the UK system. The airport is located in close proximity to six London airports which offer excellent resilience already.
- The airline would also not consider using Manston airport as diversion airport except in an on-board Mayday emergency (which are extremely rare).
- When considering diversion airports the airline considers multiple factors such as; does the airline already offer services at the airport, the size of the airport, the facilities at the airport to handle passengers, the local facilities to provide hotel and accommodation, the equipment at the airport to handle all types of aircraft required e.g. GSE equipment, and other legal requirements such as the provision of sufficient Fire Cover. On these measures, it is considered unlikely that Manston would be selected as an alternative airport, when Gatwick, Heathrow and Stanstead can all provide superior services within London.
- In the individuals view, whilst Manston would be used in an absolute emergency, it would be very
 unlikely to receive regular diversions for routine operational reasons, such as weather or runway
 closures.



KLM Position

- We are evaluating our network to the UK on a yearly basis. We are constantly being approached by airports who would like us to operate to their airports. These opportunities that arise are being looked into and MSE could be one of them.
- It is not possible to say how likely the chance would be that this would materialize in a new operation in the next 5 years in case MSE airport would be operational again

Senior Executive in Cargo Division for Airline Operating Freighters at Stanstead

- Airlines base the decision on where to operate their freighters based on a multitude of factors. However, the overriding factor is based on where investments in infrastructure have been made by their clients, Freight Forwarders. These CAPEX investments by Freight Forwarders are required to ensure they maintain economies of scale through their transit facilities and distribution centres. In the UK, these investments are centred at Heathrow, and more recently Stanstead.
- The airlines first choice of destination was Heathrow, as the majority of Freight Forwarders have their major infrastructure in and around Heathrow. The airline was unable to access slots at Heathrow and so selected Stanstead due to runway length, a mature offering including infrastructure development and third party handlers
- Stanstead operates a world class facility and has the competencies to handle freighters. It is questionable whether this would be possible, at least initially, at Manston.
- The airline would be extremely unlikely to consider moving services to Manston, even if they were no longer able to serve Stanstead, regardless of the commercial terms offered. If the airline had to move services they would consider East Midland and Manchester or other centrally located airports over Manston.
- The individual also believes that there is virtually no chance that a Freight Forwarder would choose to relocate services to Manston.
- Furthermore, as air cargo is a commodity virtually all operators offer the same service and compete on prices. Therefore, most operators implement similar strategies and business models. The result of this is that, in the individual's opinion, other freighter operators would also take a similar stance.

Air Cargo Charter Broker – UK

- The company had made use of Manston Airport in the past (circa. Up to 2 x flights per week) and found it to be a reliable and efficient airport that was well placed for access to the South East of England. The airport had the facilities to handle many aircraft gauges, from small freighters right through to B747F operations. The airport provided good access and the company had no difficulty in obtaining slots. The cost of operating from Manston was more effective than at Stansted, this included the aeronautical landing fees and associated handling costs.
- The company's over riding view was that Manston was an easy airport to use, it provided a good service and gave priority to freight.
- The airport provided all services on the ground, including ramp handling for freight.
- The company was aware that many of its competitors also used the airport along with scheduled operators such as Cargolux and ANA.
- The company was cognizant that, whilst the inbound demand for freight existed, there was little
 demand for outbound freight, which resulted in aircraft departing with unutilised capacity. The
 inbound demand was largely from West Africa, with strong volumes of fresh flowers and produce
 imported. Manston was particularly efficient at handling this cargo and permitted road feeder services
 to access the apron which resulted in quick access to the UK road network.
- Alongside produce, the airport had a reputation as being able to handle outsized freight such as engines and turbines.
- The airport's location prohibited its use for more northern destinations, East Midlands and Doncaster were favourable in these instances
- The Air Cargo Charter Broker confirmed that they would certainly be interested in using the airport again if it re-opened but in order to do so they would be looking to secure competitive rates for landing, parking and screening charges.



Ex-DHL Aviation Senior Sales Executive

The individual has held senior positions in the cargo industry for over 15 years.

- Whilst Manston may offer an opportunity for some it is unlikely that DHL would relocate its operations. The setup at East Midlands is tuned to its needs. Further, East Midlands is geographically well located for quick access to the UK road network which is exceptionally important for the courier business model.
- In their experience, they believe it unlikely that any integrator would be interested in moving their operations to Manston.
- Generally, more and more freight is being shipped as General Cargo from Heathrow. Given the six hour close out period, it is reasonable to assume carriers could then use road feeder services to distribute this via Manston.
- Regarding other freight uses, Charter operators and scheduled all cargo operators may wish to locate services at Manston but this is highly dependent on the commercial offer. The sole purpose of utilising Manston would be to reduce cost, either through reduced flight operations or lower airport charges.
- One point of note is that the UK is a lot cheaper to export form at present. Thus, a lot of freight originates in continental Europe and moves via belly hold.
- Overall the individual's view was that whilst Manston would undoubtedly attract some business it is unlikely to be significant volumes.

Mr. Stanley G. Wraight - Senior Executive Director Strategic Aviation Solutions Limited

Mr. Wraight is an industry veteran with over 40 years' experience in the air cargo industry. Previously, Mr. Wraight held the positon of CEO at AirBridgeCargo, and Senior Executive roles at Atlas Air and KLM.

- The airport offered a good location for freight being imported from Africa; this was the predominant origin market. Generally, the freight that was imported was pre-packed shop-ready fruit and vegetables that could be transported directly into the supply chain.
- When the airport closed, Doncaster and Stanstead tried to win the business from Manston, whilst some gains were made, the majority of the business relocated to European hubs as they are more closely located to the final destination, thus reducing overall cost.
- There are few all-cargo operators who would consider locating operations at the airport. Operators will be tied into their networks, in part due to their clients locating their facilities at the main airports (Heathrow and Stanstead). One opportunity could be Cargo Logistics, an off chute of AirBridgeCargo.
- In order to secure freighters movements at the airport, it will be necessary to demonstrate a cost advantage over competitors. This could be through a reduction in the overall Flight Hours required for operations, however the ability to do this is limited given much of the freight is destined for Europe. The ideal origin market for freight, on minimum Flight Hours basis is the USA.
- With regards to Integrators basing operations at Manston, the probability of this is viewed as slim. The
 Integrators have committed large capital expenses to existing operations at Stanstead and East
 Midlands, these barriers to exit are substantial and would be difficult to overcome, in particular given
 Manston's inferior geographical positon within the UK.
- It would be difficult for Manston to compete with East Midland or Stanstead. EMA in particular offers 24/7 cargo operations with customs available 24/7. They have developed economies of scale in both service and cost.
- Further to this, the saturation of regional airports in the UK and Scotland in conjunction with additional wide-body passenger aircraft create difficult trading conditions for a new regional airport.
- Finally, the centre of power within the industry is held by Freight Forwarders, the majority of whom are based at LHR. As the industry is ever increasingly commoditised, Forwarders refuse to divert their business from Heathrow, instead choosing to truck cargo in from the regions to feed the facilities and consolidation business centred there and achieve the necessary economies of scale required to compete.
- The conclusion being that there is virtually no incentive for operators to move operations to Manston, there are alternative UK airports that offer competitive services on reasonable terms. The UK doesn't need another airport for freight that has no USP. If Manston were to be developed it would be essential for it gain a niche market such as becoming an Amazon or Alibaba e-commerce base.



AviaSolutions Meeting with Sir Roger Gale MP - 13th Sept 2016

As part of the stakeholder engagement process AviaSolutions has, at his request, interviewed Sir Roger Gale (MP for North Thanet) to seek his perspective on the commercial viability of and political support for, Manston Airport. The following comments are intended to reflect the substance of the meeting, rather than a verbatim transcript.

- Sir Roger Gale MP ("SRG") stated that Manston Airport and its associated runway are national assets of strategic importance to UK PLC.
- SRG noted that he does not support any particular group wishing to use the asset as an airport and that his interest is in solely in keeping the airport open. He notes, however, that to date RiverOak offers the only sustained and viable interest in operating Manston as an airport. SRG noted that he had seen the outline River Oak business plan which in his view was credible. SRG was not surprised that River Oak did not disclose the plan to AviaSolutions, and was not willing to divulge any of the details for reasons of commercial confidentiality. However, SRG also added that all of RiverOak's case would be made public when the company submitted its' application for a Development Consent Order to a Planning Inspectorate that was qualified to subject the submission to detailed public scrutiny and inquiry.
- SRG said that it was clear that the intentions of those currently in control of the site were to develop the land for residential and commercial purposes, rather than invest in the airport facilities and expand the air service network.
- SRG provided a brief summary of the historical evolution of the airport, including services by Silver City to Jersey and Clive Bourne, a logistics operator.
- With regards to the development of a railway service to the airport SRG noted the scope to develop the railway is limited by the physical constraints of laying the line and precludes a link directly into the airport. The practical alternative is a Thanet Parkway station, which would initially be linked by a shuttle bus service, and ultimately could be linked by a Gatwick-style monorail.
- SRG is of the view that the primary reason that the airport has not been financially sustainable in the
 past is the nature of the business model that has been pursued. Previous operators have focussed on
 developing the passenger business, rather than the freight capacity of the airport, which is the reverse
 of the model that SRG believes, would be more sustainable.
- SRG noted that UK PLC is losing business to Europe already, with freight being switched from the UK to
 other European hubs (Frankfurt, Amsterdam, and Paris). SRG also noted that a major courier has
 expressed an interest in relocating to Manston. He was of the view that the UK has reached maximum
 capacity for London originating freight services and that excess demand was being lost to other hubs.
- SRG observed that post-Brexit it was going to be vital that the UK develops additional and alternative
 markets outside the European Union. These greater distances will inevitably mean an increase in the
 demand for air freight capacity between Britain and the rest of the world if the country is not to lose
 still more aviation business to mainland Europe.
- In terms of runway capacity, SRG suggested that freighter traffic currently using Heathrow could be
 relocated to Manston, freeing these slots to facilitate additional passenger services to the Far East. SRG
 also noted that operators that were forced to re-locate following the closure of Manston were waiting
 for the airport to reopen and would be keen to return.
- SRG stated that Low Cost Carriers are very interested in operating from the airport, and that if the airport were to re-open, would be very likely to start services at the appropriate time in the airport's re-development. However, SRG was not willing, for reasons of commercial confidentiality, to disclose the source of this information nor the airline in question.
- SRG was keen to stress the importance of ancillary businesses to the airport's viability, which included aircraft dismantling and engineering firms. SRG also noted the Search & Rescue operations which had recently been permanently located at Lydd. Further options for the airport would include General Aviation (GA) which would be able to access London via Battersea Heliport.
- SRG noted the widespread political support for Manston Airport, including Sir Patrick McLoughlin, the
 former Transport Minister, The Minister of State for Aviation, John Hayes and David Cameron when
 Prime Minister. He indicated that that political support at national and local levels was, particularly in
 the light of the Brexit decision, on-going. SRG also noted that there would not be any need for
 financial support from Central Government and that the airport should be able to attract sufficient
 private capital to exist as a standalone business.
- SRG spoke at length on the alternative proposal by Stone Hill Park for the site, noting that that the ability to develop the site for residential and commercial purposes was questionable, with several potential challenges including the likely presence of a war grave, buried low level radio-active waste,



archaeological interests, and issues with the effect upon Thanet's aquifers all needing to be addressed prior to any redevelopment. He indicated that any alternative development would, prior to change of use, require the same intensive Environmental Impact Assessment as that currently being undertaken by RiverOak for airport purposes. Furthermore, SRG noted that there is limited demand for additional industrial space in the area, that there is already a more than adequate supply of industrial land available in East Kent and that the number of new jobs generated at Discovery Park is, contrary to the claims made by the Leader of Kent County Council, low.

With regard to a new runway in the South East, Sir Roger indicated that he believed that a runway
decision would be made fairly soon but that any actual new runway would not be operational for at
least 15 years. It is his belief that, even with a new runway in the London airport system, the Manston
Airport remains a viable facility with freight as its primary purpose supported by passenger traffic.

Non-Reply

- The following airlines were sent a request for their positon on Manston airport but chose not to submit a response.
 - o Monarch
 - o Thomas Cook
 - o Tui



10. Appendix B: Condition Report Manston Airport

Introduction

The following section contains our report on the condition of the airport assets, it should not be read as a definitive summary of the asset condition. Our report is based on a visual inspection of the airport on 3 August 2016 under the supervision of the current airport owner's representative.

Terminal Building

Summary

The current facility has an approximate footprint of 1,900m² and in general would have been suitable for single and dual aircraft operations simultaneously. On balance we would suggest that the building in its current configuration could be re-instated but that the cost of such modifications may make it more economically viable to demolish it and erect a purpose built low cost facility. In general the basic fabric of the building was intact, although there is evidence of water entering the building via the roof at various locations.

<u>General</u>

We observed that the drop off/pickup area was located adjacent to the front of the terminal building. This is in contravention to current security requirements and would necessitate the offsetting of the drop off pickup area. In-turn, this would require the transforming some land currently allocated to parking. The current site could facilitate this change through lateral expansion of the parking area.

We note that the current configuration of the terminal building, along with the apron, limits lateral expansion. To accommodate significant traffic volume would require a significant change to the current layout.



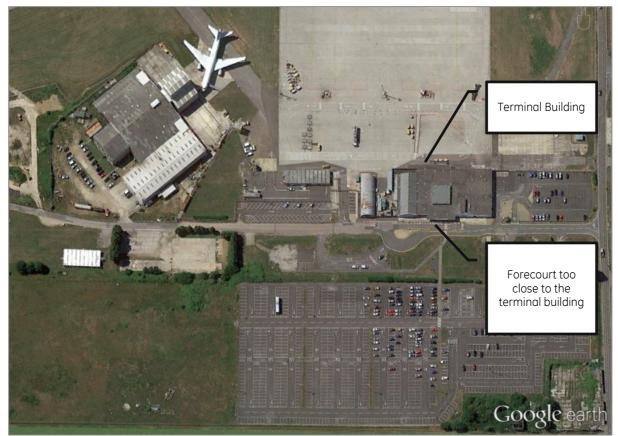


Figure 1: Google Earth image of aircraft maintenance hangar, terminal, parking area and apron (prior to the closure of the airport)



Figure 2: Evidence of water entering terminal building





Figure 3: Main foyer of terminal building from arrivals. Check-in area to the left of the image.



Figure 4: Evidence of water damage in may foyer.





Figure 5: Check in hall (desks removed)

Movement Areas

Apron

<u>Summary</u> The fabric of the apron appeared to be in relatively good condition with space for up to four simultaneous Code C or two Code E operations.

<u>General</u>

Of note was the significant depth of the apron which accommodated a large GSE storage area at the head of the stand. To become compliant the apron marking would need to be re-established, which is relatively straight forward to accomplish.



Figure 6: Apron as viewed from terminal





Figure 7: Apron Drainage. Some growth of plants which will need to be addressed.

Taxiways

Summary

In general we observed that the taxiways were of relatively good condition with only minor spot repairs required. To re-stablish services appropriate lighting and marking would be required.

Runway

Summary

A visual inspection of the runway indicated that overall it is in very good condition. There is evidence of some vegetation appearing. Discussions with the current owner's representatives identified a surface friction issue. We note that there were plans to address this through surface treatment issues but to our knowledge this work was not carried out.

<u>General</u>

The runway approach and edge lighting has been removed and require re-installing to permit operations. Additionally, the runway has been painted to accommodate 'Operation Stack'. Considerable work is required to remove the current markings from the runway and repaint it with appropriate aviation markings. However, it is our understanding that this work will be completed as part of the current agreement with the Department for Transport.





Figure 8: Runway (Rwy) 29 Threshold



Figure: 9 Large aggregate used for wearing course may be impacting surface friction characteristics





Figure 10: Shoulders of runway are paved. Evidence of plants establishing a presence in cracks



Figure 11: Runway 27 and evidence of plants establishing presence in cracks

Systems

Navigation

<u>Summary</u>

It is our understanding that the Instrument Landing System and supporting systems were sold upon the airport's closure. These systems, including backup power supply, would need to be re-instated.





Figure 12: Radar tower with radar removed

Lighting

Summary

It is our understanding that the approach, runway, taxiway and apron lighting systems and supporting elements were sold upon the airport's closure. These systems including backup power supply would need to be re-instated.

Control Tower

Summary

No appreciable control tower facilities were available to inspect. To facilitate commercial operations it would be necessary to install a new control tower and associated support systems, including appropriate radar systems.

Rescue & Fire Fighting

<u>Summary</u>

The current Fire Station is unsuitable for use. We believe it would require demolishing and the construction of a new Fire and Rescue Station.





Figure 13: Dilapidated Rescue & Fire Fighting Facility

Ancillary Buildings

Maintenance Hangar

Summary

Adjacent to the primary apron is a large aircraft maintenance hangar with a unique addition allowing it to accommodate aircraft larger than what it was originally designed for. It is our understanding that this building is currently under lease by a maintenance company undertaking limited maintenance work. The building fabric appeared to be in reasonable condition.



Figure 14: Maintenance hangar





Figure 15: Interior of maintenance hangar





Figure 16: Bespoke tail enclosure of hangar

Cargo Hangars

Summary

During the visit we undertook a preliminary inspection of several cargo facilities on the airport site. The location of the facilities was ideal for this type of operation, having access to the local road network and the taxiway system. In general the buildings appeared to be in reasonably good condition. We foresee no reason as to why they could not be re-instated as cargo facilities.





Figure 17: First cargo hangar exterior



Figure 18: First cargo hangar interior





Figure 19: Second cargo hangar exterior



Figure 20: Second cargo hangar interior



Re-Establishment Cost Estimate

The following is an estimate of costs associated with re-establishing the required infrastructure to operate commercial services from the airport.

For the avoidance of doubt, these costs do not include the costs associated with any acquisition of the airport site.

Element	Cost Estimate £	Note
Old Terminal Demolition	400,000	Demolition of existing terminal building
Terminal Building	7,500,000	Construction of new modular single story terminal
Approach Road	750,000	Relocation of approach road to accommodate security requirements
Apron Repairs	200,000	Repairs to apron surface
Airport Lighting	3,000,000	Complete airport navigation lighting system
Navigation Systems	2,500,000	ILS/DME/DVOR
Radar	3,500,000	Secondary Radar System
Runway Treatment	1,500,000	Grooving of runway to address low friction characteristics
Cargo Building Repair	400,000	Minor repair to cargo buildings
Power System	2,500,000	Complete power back up system to accommodate CATI ILS approaches
Mobilisation	1,200,000	Ancillary mobilisation costs of re-instating airport operations
Contingency	3,517,500	15% contingency
	£ 26,967,500	_

86

11. Appendix C

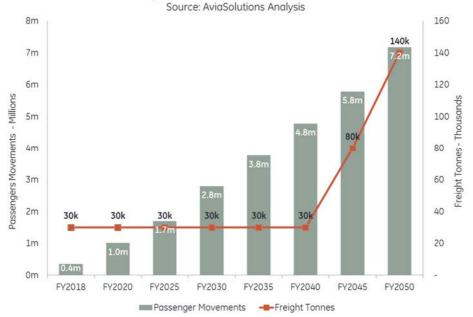
11.1. Outputs for No Runway Development Scenario

In the following paragraphs, we explore the financial viability of the airport based upon there being no new runway in the South East. This scenario takes spill from the London system in addition to a base level of activity generated from the presumed small LCC operation and freighters. Whilst this scenario is the most favourable for Manston airport, as it generates the largest number of passengers and freight, it is perhaps the least likely.

11.1.1. Volume Profile

Passenger movements are forecast to grow at CAGR 19% between FY2018 and FY2030, totalling circa 2.8m passengers by the close of FY2030, growth FY2018 to FY2050 is estimated to be at CAGR of 10%. Freight is not forecast to grow beyond the 30,000 tonnes of the core freighter operations until FY2040, but at that point, freight is assumed to spill from the London Area taking it to some 140,000 tonnes by FY2050.

	FY2018	FY2020	FY2025	FY2030	FY2035	FY2040	FY2045	FY2050
Passenger Movements	350k	1,010k	1,700k	2,800k	3,770k	4,780k	5,790k	7,180k
Freight Tonnes	30k	30k	30k	30k	30k	30k	80k	140k
Total ATMs	1,100	2,900	6,400	14,100	20,900	28,100	37,200	49,500



Passenger Movements and Freight Tonnes

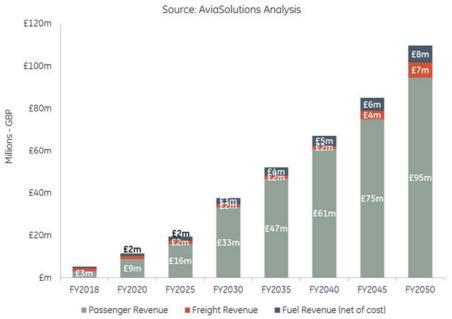
11.1.2. Revenue Profile

Revenue generation is forecast to grow at a CAGR of 18% between FY2018 and FY2030, driving revenues to £38m by FY2030, and at a CAGR of 10% between FY2018 and FY2050 to reach total annual revenues of £110m by FY2050. The revenue profile is exponential in nature due to the increasingly constrained London System environment permitting increasing spill to Manston.

	FY2018	FY2020	FY2025	FY2030	FY2035	FY2040	FY2045	FY2050
Total Revenue	£5m	£12m	£19m	£38m	£52m	£67m	£85m	£110m



Revenue Profile



11.1.3. Cost Profile

Total Costs are forecast to grow at 13% per annum on average between FY2018 and FY2030, resulting in total costs of £29m by FY2030, and at 6% per annum between FY2018 and FY2050 to produce total annual costs of £44m by FY2050. Costs are increasing more slowly than revenue, leading to greater margin generation. We consider that as the airport generates increased volumes of traffic, it is able to achieve increasing economies of scale, in particular within its passenger operation. Furthermore, as the passenger volume increases, the non-unit driven costs are distributed over an increased base, thereby reducing the average cost per passenger to the airport, an essential element in increasing margin.

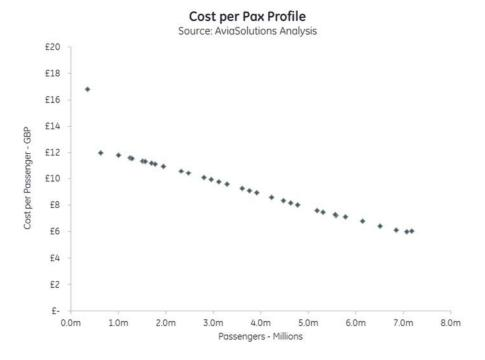
	FY2018	FY2020	FY2025	FY2030	FY2035	FY2040	FY2045	FY2050
Total Cost	£7m	£12m	£19m	£29m	£34m	£38m	£42m	£44m



Costs Profile

Source: AviaSolutions Analysis





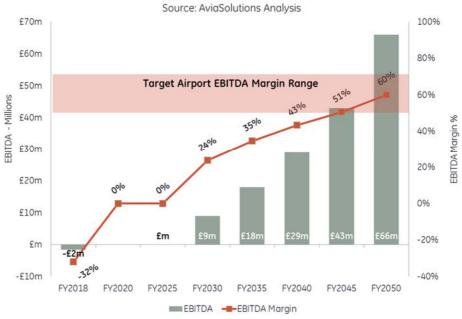
11.1.4. EBITDA Profile

EBITDA is initially forecast to be negative, indicating that the airport would be loss making in the early years at an operational level. It first turns an operating profit in FY2030, generating £9m of operating income and an EBITDA margin of 24%. The EBITDA margin in the long term is forecast to reach 60%, generating £66m of EBITDA in FY2050. This level of EBITDA is much more akin to a typical airport which requires sufficiently high EBITDA margins to cover the ongoing costs and CAPEX of a large asset base.

	FY2018	FY2020	FY2025	FY2030	FY2035	FY2040	FY2045	FY2050
EBITDA	-£2m	£m	£m	£9m	£18m	£29m	£43m	£66m
EBITDA Margin	-32%	0%	0%	24%	35%	43%	51%	60%



EBITDA Profile

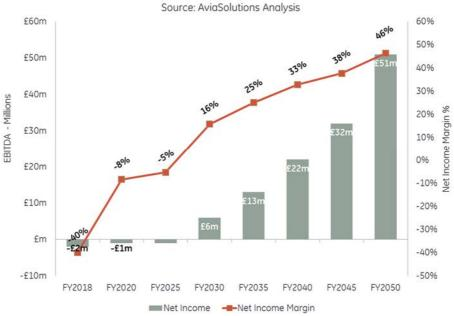


11.1.5. Net Income Profile

Net income, the profit left after all deductions, is forecast to be negative until FY2025. The first positive results fall circa FY2030 when the airport is expected to generate net income of £6m. This income stream steadily increases through to FY2050 at which point it is expected to be circa £51m per annum.

	FY2018	FY2020	FY2025	FY2030	FY2035	FY2040	FY2045	FY2050
Net Income	-£2m	-£1m	-£1m	£6m	£13m	£22m	£32m	£51m
Net Income Margin	-40%	-8%	-5%	16%	25%	33%	38%	46%

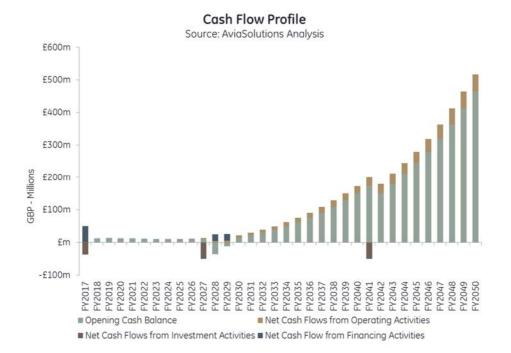






11.1.6. Cash Flow

The airport is forecast to develop its cash position with limited additional capital requirements except those required to expand the terminal in FY2027. The position shown below is excludes any dividend payments that the owner may wish to extract from the asset: such payments would reduce its cash position.

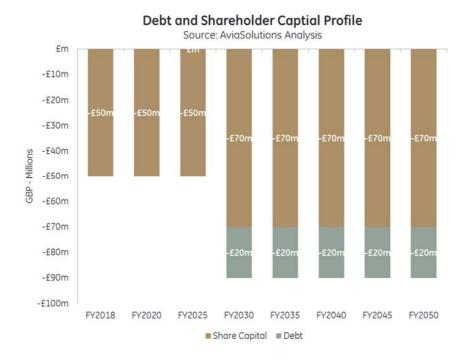


11.1.7. Debt and Shareholder Capital

Whilst the exact nature and mixture of debt and shareholder capital would be subject to complex financial optimisation, we have illustrated below a simple capital structure used in the analysis to illustrate the need for additional capital throughout the period. To maintain the business it would be necessary to acquire circa £40m in additional capital around FY2027. For the purposes of modelling this additional capital has been split between debt and equity.

	FY2018	FY2020	FY2025	FY2030	FY2035	FY2040	FY2045	FY2050
Debt	£m	£m	£m	£20m	£20m	£20m	£20m	£20m
Share Capital	£50m	£50m	£50m	£70m	£70m	£70m	£70m	£70m

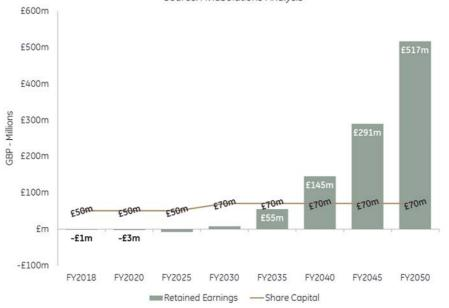




11.1.8. Shareholder Equity

Considering the effects of earnings on shareholder equity, the business does not post positive retained earnings until circa FY2030. This in effect limits the business's ability to pay dividends to shareholders until this point at the earliest.

	FY2018	FY2020	FY2025	FY2030	FY2035	FY2040	FY2045	FY2050
Retained Earnings	-£1m	-£3m	-£8m	£8m	£55m	£145m	£291m	£517m
Share Capital	£50m	£50m	£50m	£70m	£70m	£70m	£70m	£70m



Shareholder Equity Profile

Source: AviaSolutions Analysis



11.1.9. Conclusion

Given the parameters of this specific scenario it could be feasible to operate a commercially viable airport on the site. However, the risks in doing so are high and many of the elements that cause the proposal to payback can be reversed (such as a new runway being authorised) and are out of the control of the asset manager.

Whilst we believe an airport on the site may be feasible in this scenario, the probability of there being no new runway in the South East is very low, even if a decision is delayed, it is still expected that a new runway will be required at some point. If Manston were to become an established airport it would need many years to reach a point of maturity where it would be able to withstand a new runway becoming operational. The probability of this occurring, given the Government's current position on runway capacity, is uncertain at best. Therefore we conclude that whilst potentially feasible, this scenario is improbable.



11.2. Outputs for LGW Second Runway Scenario

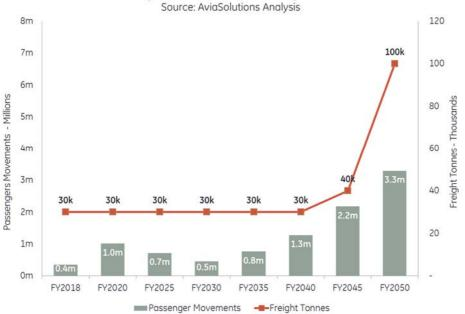
In the following paragraphs, we explore the financial viability of Manston Airport based upon there being a second runway at Gatwick. This was an option short-listed by the Davies Commission and while not finally recommend has a body of support based on its lower environmental impacts and the consequent ability to be delivered earlier (assumed here to be 2025). Manston may have a short initial boost to traffic before the second runway becomes available but then traffic falls before growing again. This scenario takes spill from the London system in addition to a base level of activity generated from the presumed small LCC operation and freighters. This scenario is less favourable for Manston Airport than would be a development at Heathrow.

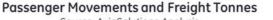
11.2.1. Volume Profile

Passenger numbers are forecast to grow to more than 1.5 million in 2024, the year before the assumed opening of the second runway, but immediately fall back starting in 2025 and declines to a low of 0.5 million in 2033. From this low point, it grows as a result of the resumption of overflow, reaching 3.5 million passengers in 2050. Overall growth between FY2018 and FY2050 averages 7% per annum.

Freight is not forecast to grow beyond the 30,000 tonnes of the core freighter operations until FY2040, but at that point, freight is assumed to spill from the London Area taking it to some 100,000 tonnes by FY2050.

	FY2018	FY2020	FY2025	FY2030	FY2035	FY2040	FY2045	FY2050
Passenger Movements	350k	1,010k	710k	450k	760k	1,270k	2,170k	3,290k
Freight Tonnes	30k	30k	30k	30k	30k	30k	40k	100k
Total ATMs	1,100	2,900	5,000	3,200	5,300	8,900	15,900	26,000





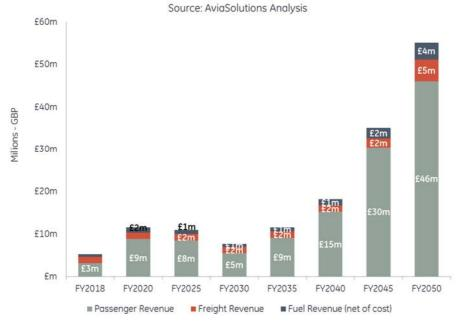
11.2.2. Revenue Profile

Revenue generation is forecast to grow at a CAGR of 4% between FY2018 and FY2030, driving revenues to \pm 8m by FY2030, and at a CAGR of 8% between FY2018 and FY2050 to reach total annual revenues of some \pm 55m by FY2050.

	FY2018	FY2020	FY2025	FY2030	FY2035	FY2040	FY2045	FY2050
Total Revenue	£5m	£12m	£11m	£8m	£12m	£18m	£35m	£55m



Revenue Profile



11.2.3. Cost Profile

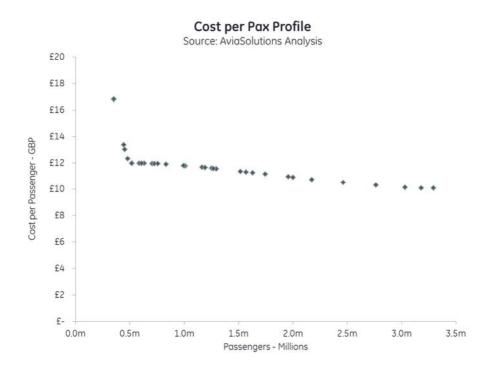
Total Costs rise prior to the opening of the second runway, but then fall back to £7 million in FY 2030. Thereafter, they increase to nearly £35 million in 2050, representing an average increase between FY2018 and FY2050 of 5% per annum. Cost per passenger falls over the period of the projections.

	FY2018	FY2020	FY2025	FY2030	FY2035	FY2040	FY2045	FY2050
Total Cost	£7m	£12m	£9m	£7m	£10m	£15m	£24m	£33m



Costs Profile

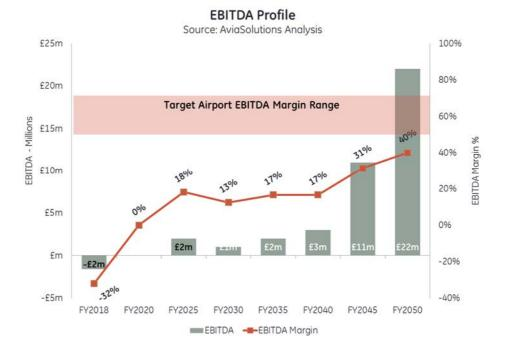




11.2.4. EBITDA Profile

EBITDA is initially forecast to be negative, indicating that the airport would be loss making in the early years at an operational level. It first returns an operating profit in FY2025, generating £2m of operating income and an EBITDA margin of 18%. As the second runway at Gatwick comes on-stream, EBITDA at Manston would stagnate due to the lack of available traffic volumes. The EBITDA margin in the long term is forecast to reach 40%, with an EBITDA of £22m in FY2050. This level of EBITDA is significantly below that which we would typically expect for an airport to be attractive to the investment community.

	FY2018	FY2020	FY2025	FY2030	FY2035	FY2040	FY2045	FY2050
EBITDA	-£2m	£m	£2m	£1m	£2m	£3m	£11m	£22m
EBITDA Margin	-32%	0%	18%	13%	17%	17%	31%	40%

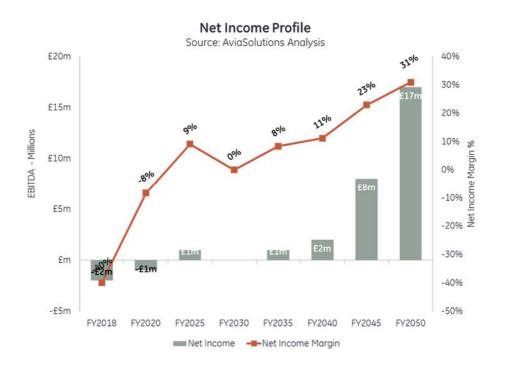




11.2.5. Net Income Profile

Net income, the profit left after all deductions, is forecast to be negative until after FY2020. The first positive results are generated around FY2025 when the airport is expected to generate net income of \pounds 2m, although it falls slightly thereafter as Gatwick's new runway absorbs traffic. The income stream then remains broadly constant for the following 15 years before increasing as capacity becomes constrained once more in the London system. It reaches £17m in FY2050.

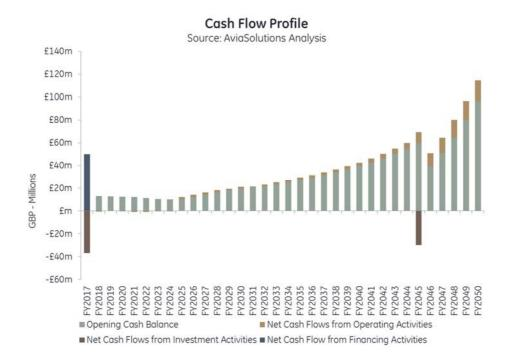
	FY2018	FY2020	FY2025	FY2030	FY2035	FY2040	FY2045	FY2050
Net Income	-£2m	-£1m	£1m	£m	£1m	£2m	£8m	£17m
Net Income Margin	-40%	-8%	9%	0%	8%	11%	23%	31%



11.2.6. Cash Flow

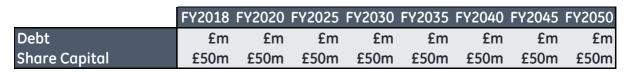
The airport is forecast to develop its cash position with limited additional capital requirements until FY2045 when there would be a requirement to expand the terminal, by which time the company could have built up sufficient cash to be able to finance the CAPEX from reserves. The position shown below excludes any dividend payments that the owner may wish to extract from the asset: such payments would reduce its cash position.

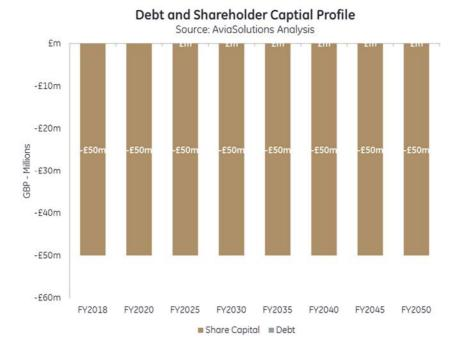




11.2.7. Debt and Shareholder Capital

Whilst the exact nature and mixture of debt and shareholder capital would be subject to complex financial optimisation, we have illustrated below a simple capital structure used in the analysis to illustrate the need for additional capital throughout the period. To maintain the business no further financing would be required. Whilst the business does not generate significant revenues or income, there is little requirement for significant CAPEX investments, thereby eliminating the requirements for additional financing



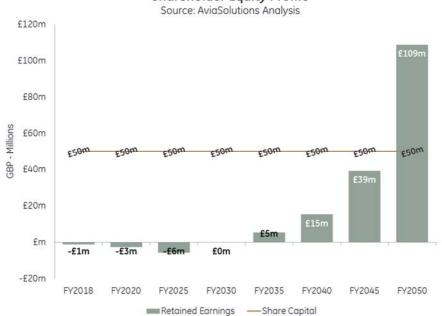




11.2.8. Shareholder Equity

Considering the effects of earnings on shareholder equity, the business does not post positive retained earnings until nearly FY2035. This in effect limits the business's ability to pay dividends to shareholders until this point at the earliest.

	FY2018	FY2020	FY2025	FY2030	FY2035	FY2040	FY2045	FY2050
Retained Earnings	-£1m	-£3m	-£6m	£m	£5m	£15m	£39m	£109m
Share Capital	£50m							



Shareholder Equity Profile

11.2.9. Conclusion

The asset would require significant long term investment but would only generate a marginal return. These returns are also predicated on a large number of external variables over which the owner of Manston Airport has very little influence. It is AviaSolutions' view that based on this scenario there is no viable long term prospect of an economically viable airport being established on the site.



11.3. Outputs for Both Runways Scenario

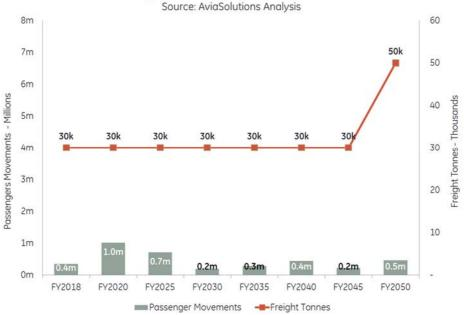
In the following paragraphs, we explore the financial viability of Manston Airport based upon there being two runways constructed in the South East, one at Gatwick and the other at Heathrow. It is clear from this assessment that in the longer term there is forecast to be sufficient demand to require two additional runways. In our assessment, we have assumed that the runway at Gatwick would be opened first, followed later by that at Heathrow. It is though possible that Gatwick might decide to postpone its second runway given its likely loss of traffic Manston would have a short initial boost to traffic before the first of the runways becomes available but then traffic falls and only resumes growth towards the end of the forecasting period. This scenario is the least favourable for Manston Airport.

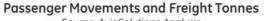
11.3.1. Volume Profile

Passenger numbers are forecast to grow to more than 1.5 million in 2024, the year before the assumed opening of the first of the runways, but immediately fall back starting in 2025. Passenger traffic remains minimal for the remainder of the forecasting period.

Freight is not forecast to grow beyond the 30,000 tonnes of the core freighter operations until after FY2045, but might reach some 50,000 tonnes by FY2050.

	FY2018	FY2020	FY2025	FY2030	FY2035	FY2040	FY2045	FY2050
Passenger Movements	350k	1,010k	710k	190k	290k	440k	220k	460k
Freight Tonnes	30k	50k						
Total ATMs	1,100	2,900	5,000	1,300	2,000	3,100	1,600	4,300





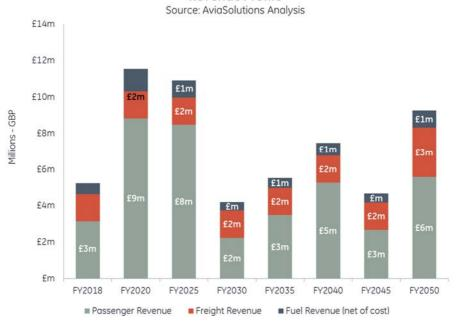
11.3.2. Revenue Profile

Revenue generation reflects the lack of traffic volume and peaks in the period up to FY2025.

	FY2018	FY2020	FY2025	FY2030	FY2035	FY2040	FY2045	FY2050
Total Revenue	£5m	£12m	£11m	£4m	£6m	£7m	£5m	£9m



Revenue Profile

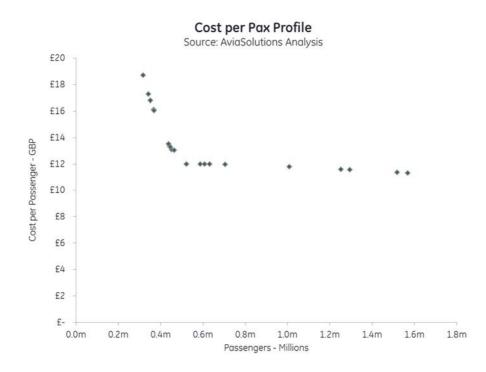


11.3.3. Cost Profile

Total Costs rise a little before the opening of the first of the runways, but then fall back to the core essential fixed costs associated with having the airport open



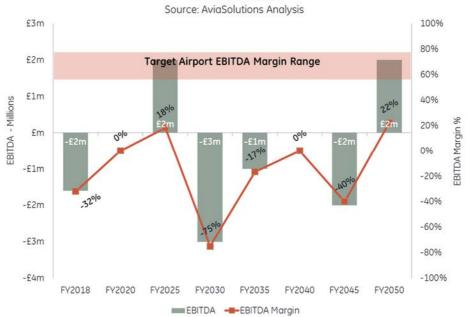




11.3.4. EBITDA Profile

EBITDA is forecast to be negative for the majority of the forecast period, except for the period up to FY2025 and at the very end

	FY2018	FY2020	FY2025	FY2030	FY2035	FY2040	FY2045	FY2050
EBITDA	-£2m	£m	£2m	-£3m	-£1m	£m	-£2m	£2m
EBITDA Margin	-32%	0%	18%	-75%	-17%	0%	-40%	22%



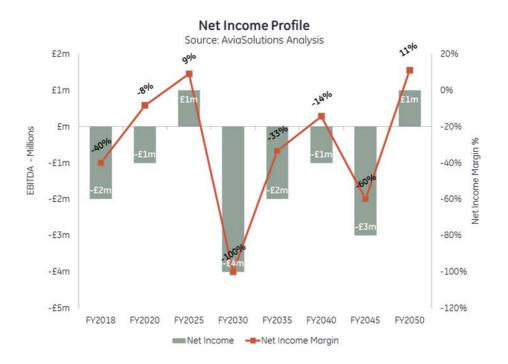
EBITDA Profile



11.3.5. Net Income Profile

Net income, the profit left after all deductions, is forecast to be negative for almost the entire period.

	FY2018	FY2020	FY2025	FY2030	FY2035	FY2040	FY2045	FY2050
Net Income	-£2m	-£1m	£1m	-£4m	-£2m	-£1m	-£3m	£1m
Net Income Margin	-40%	-8%	9%	-100%	-33%	-14%	-60%	11%



11.3.6. Conclusion

If two runways were to be constructed in the South East, then it is clear that there is no realistic prospect of long term viability for a re-opened Manton Airport. The potential profits in the period to FY2025 would not be adequate to justify the costs of acquiring and re-commissioning the airport, and prospects thereafter would be exceptionally poor.

